
DOCUMENT RESUME

ED 069 463	RC 006 597
AUTHOR	James, Overton
TITLE	Twenty-Fifth Annual Report of Indian Education in Oklahoma.
INSTITUTION	Oklahoma State Dept. of Education, Cklahoma City.
SPONS AGENCY	Bureau of Indian Affairs (Dept. of Interior), Washington, D.C.
PUB DATE	72
NOTE	55p.
EDRS PRICE	MF-\$0.65 HC-\$3.29
DESCRIPTORS	*American Indians; *Annual Reports; Compensatory
	Education Programs; Enrollment Rate; *Federal
	Programs; Lunch Programs; *Program Costs; School
	Services; Statistical Data; *Tables (Data)
IDENT IFIERS	*Johnson O Malley Act; Oklahoma

#### ABSTRACT

The Indian Education Program in Oklahoma is financed and operated under the provision of a contract between the U.S. Bureau of Indian Affairs and the Oklahoma Department of Education and is supervised by the State Department of Education as authorized by the Johnson O'Malley Act: (JOM) of 1936. The narrative section of this 1972 annual report discusses free or reduced cost lunches for needy students, the minimum qualifications for inclusion in the JOM programs, teacher and teacher aide programs, the summer programs for Indian students in need of remedial or make-up work, the 14 Indian education coordinators employed by the Indian Division, the average daily attendance during school year 1971-72, and the number of Indian graduates from JOM schools. The statistical report includes exhibits such as the enrollment and attendance 1970-71, Oklahoma State totals for 1970-71 enrollment, the expenditure of contract funds for administration and supervision, a financial statement for the fiscal year ending June 30, 1972, and other allocations of contract funds for 1971-72. A summary of the aforementioned exhibits is presented. Some of the items included in the appendix are the Indian Public School Contract, the Oklahoma plan for administration of JOM funds, and a map of tribal areas in Oklahoma. A related document is ED 066 274. (HBC)



ED 069463

U.S. DEPARTMENT OF MEALTH. EDUCATION & WELFARE OFFICE OF EDUCATION THIS DOCUMENT HAS BEEN REPRO DUCED EXACTLY AS RECEIVED FROM THE PERSON OR ORGANIZATION ORIG-INATING IT POINTS OF VIEW OR OPIN-IONS STATED DO NOT NECESSARILY REPRESENT OFFICIAL OFFICE OF EDU-CATION POSITION OR POLICY

TWENTY-FIFTH ANNUAL REPORT OF

#### INDIAN EDUCATION IN OKLAHOMA



BY

#### Overton James, Director

STATE DEPARTMENT OF EDUCATION Leslie Fisher, Superintendent

Oklahoma City, Oklahoma

1972

2

# STATE BOARD OF EDUCATION

President.	•	•	•	•	•	•	•	•	•	•	•	• .	•	Leslie Fisher
Secretary.	•	•	•	•	•	•	•	•	•	•	•	•	•	.Lloyd Graham

### MEMBERS

Harry C. Shackleford, Laverne Charles C. Mason, Tulsa R. E. Carlton, Oklahoma City Lester Reed, Norman Elna Kirkland Jeurgens, McAlester W. L. Findly, Kingfisher

3

# CONTENTS

	Page
COVER.	i Di
POREMORI	,,,,,,,,,,,,,,,,,,,,,,,,,,,,,,,,,,,,,,
I.	Introduction 1
II.	Narrative Report
III.	Statistical Report
	Enrollment and Attendance Report "A" (1)
	Enrollment-Age-Grade-Dropout-Graduate Table IE-5-A
	Key for Table IE-5-A 10
	Expenditure of Contract Funds (Adm.) Exhibit "A" (2) 11
	Expenditure of Contract Funds (Schools) Exhibit "A" (3) 12
	Financial Statement, Exhibit "B" 14
	Total Funds Allocated to Schools for Basic Support, Exhibit "C". 15
	Other Special Services, Exhibit "D" (1) 16
	Special Programs, Exhibit "D" (2) 17
	Summer Programs, Exhibit "D" (3) 22
	A.C.T. Fees, Exhibit "D" (4) 25
	Lunch Reimbursement to Basic Support Schools, Exhibit "E" 27
	Lunch Reimbursement to Special Service Schools, Exhibit "F" 28
	Expenditures by Area Offices, Exhibit "G"
IV.	Appendix

4

ĨC

E

# COVER

5

i

The cover illustration represents the emblem in the center of the Oklahoma State Flag, which is an Osage Warrior's buckskin shield, decorated with pendant eagle feathers. Across the face of the shield runs the red man's calumet, or pipe of peace, crossed with the white man's peace symbol, the olive branch. The shield implies defensive or protective warfare. The small crosses on the shield are the Indian's graphic sign for stars, which indicate lofty ideals or a purpose for high endeavor. The important symbols, however, are the calumet and the olive branch. These override the shield, the symbol of war, and represent a predominate love of peace by a united people, and the union of the Indian Territory and the Oklahoma Territory into the one great State of Oklahoma.

#### FOREWORD

The Indian Education Program in Oklahoma is financed and operated under the provision of a contract between the U. S. Bureau of Indian Affairs, Department of The Interior, and the State Department of Education. The supervision of the program is carried out entirely by the State Department of Education as authorized by the Johnson-O'Malley Act of 1936. Prior to 1947 the program was administered by the Indian Bureau.

This Twenty-Fifth Annual Report of Indian Education in Oklahoma has been prepared by the Division of Indian Education to comply with State Contract No. GOOC14201887.

We wish to extend our appreciation to Mr. Virgil Harrington, Area Director of the Muskogee Area; to Mr. Sidney Carney, Area Director of the Anadarko Area; and to their staff members for their cooperation and assistance in carrying out the program of Indian Education.

Sincerely, Justice The

Leslie Fisher, Superintendent State Department of Education

Oklahoma City, Oklahoma

ii

б

# TWENTY-FIFTH ANNUAL REPORT OF INDIAN EDUCATION

#### IN OKLAHOMA UNDER STATE CONTRACT

#### I

#### INTRODUCTION

The statistical tables outlined below are in accordance with State Contract No. GOOC14201887.

- 1. A statistical table giving
  - (a) number of schools
  - (b) tax rate
  - (c) enrollment and average daily attendance of all students
  - (d) enrollment and average daily attendance of Indian students
  - (e) Table IE-5-A
- A table showing the expenditures of contract funds for administration and supervision.
- 3. Any additional tables and information necessary to meet the needs of the State and Area Offices may be included, but must be separate and apart from the first two (2) requirements.
- 4. A brief narrative statement of the goals of Indian Education.

For convenience in the preparation and use of this report, the following divisions will be used:

- I. Introduction
- II. A narrative of the goals in Indian Education in Oklahoma
- III. Statistical Tables in two groups, namely
  - (a) Exhibit "A" (1) through "A" (3) meets the minimum requirements of the Manual.
  - (b) Exhibits B through G contain the additional statistics necessary to the efficient operation of the program.
  - IV. A brief Summary
  - V. Appendix

8

s

#### NARRATIVE

With 95% of Oklahoma Indian students attending public schools, the improvement of educational opportunities for our Indian youth is the major goal toward which the Indian Division (Johnson-O'Malley) of the State Department of Education has targeted their efforts in school year 1971-72.

School year, 1971-72, was the last year for Johnson-O'Malley funds to be expended on free or reduced cost lunches for needy students. This year was also the final payment of Basic Support to schools. Basic Support payments to 27 schools amounted to \$28,533.00. Total lunch payments amounted to \$106,612.00 and 251 schools participated at the rate of five cents (5¢) per meal.

Indian students now qualify for free or reduced cost lunches based on the same family income schedule as do non-Indian students. Funds are provided by the Department of Agriculture through the National Hot Lunch Program. Assurance is given under this plan that eligible Indian students will continue to receive free or reduced cost meals.

Much greater emphasis was placed on Indian parental involvement in determining how Johnson-O'Malley funds were expended; in developing and implementing special programs for their local schools that best meet the educational needs of their children.

Each school receiving Special Program funds was required to have an Indian Education Advisory Committee.

To qualify for Johnson-O'Malley Special Program funds, a minimum of 10% of their total school enrollment must be eligible (one-fourth or more degree) Indian students. However, schools with less than 10%

II

- 3 -

9

Indian enrollment may qualify by showing an exceptional need in a given area.

The amount of Johnson-O'Malley funds a local school district receives is based on the number of eligible Indian students enrolled; financial need of the school; and educational needs of the participating Indian students.

During this year Johnson-O'Malley funds supported a Teacher Aide workshop held at and conducted by Southeastern State College. 141 aides attended this two-week seminar.

Approximately 700 teachers of Indian students attend 12 clock hours of in-service or Indian awareness training. Six of our institutions of higher learning cooperated with the Indian Division in implementing this highly successful program.

Johnson-O'Malley funds helped to support 49 summer programs in schools enrolling Indian students needing remedial or make-up work.

This year was the first time Johnson-O'Malley funds were used to pay the A.C.T. test fees for Indian seniors.

Perhaps the most popular program funded by Johnson-O'Malley is the 14 Indian Education Coordinators employed by the Indian Division. The Coordinators work with Indian students, Indian parents, school administrators, teachers, counselors, and other agencies to enhance the educational opportunity for our Indian youth.

The services provided by the Coordinators has increased the average daily attendance of Indian students, reduced the drop-out rate and increased the number of our youth pursuing post-high school training.

There were 129 schools participating in Johnson-O'Malley Special Programs during school year, 1971-72. There was a total Indian en-

- 4 -

10

rollment of 13,809 with an average daily attendance of 12,329; and an attendance per cent of 39. This compares to an 85% attendance for all pupils attending Johnson-O'Malley schools.

The number of Indian graduates from Johnson-O'Malley high schools is 544 and 954 graduated from the eighth grade. The decrease in 1971-72 high school graduates and eighth grade graduates is a result of 143 fewer schools qualifying for the program. There was a total of only 331 dropouts, compared to 462 last year.

Graduating seniors were counselled by a representative of the Indian Education Division and informed and encouraged to take advantage of the educational opportunities available through the Bureau of Indian Affairs and other sources for post-high school training. Indian seniors in schools not participating in Johnson-O'Malley are also provided this same service. This counselling service has been highly successful in increasing the number of Indians pursuing post-high school courses and guiding them into fields in which they are most likely to be successful.

The Johnson-O'Malley program has been implemented with the exceltent cooperation of the Bureau of Indian Affairs officials in the Anadarko and Muskogee Area Offices, the office of the State Superintendent of Public Instruction, and other agencies concerned with the educational opportunities for Indians and many Indian people throughout the State who have contributed to the success of the program.

Finally, a special salute to a wonderful and unexcelled staff of Division of Indian Education, who through their untiring efforts and dedication, have made this a highly successful year.

- 5 -

# ΙΙΤ

#### STATISTICAL REPORT

Statistical Tables:

- 1. <u>EXHIBITS "A" (1) THROUGH "A" (3)</u>. This part of the annual report contains tables of statistical data comply with State Contract No. GOOC14201887.
- 2. <u>EXHIBITS "B" THROUGH "G"</u>. These tables contain information necessary to the operation of the program in so far as the Division of Indian Education, State Department of Education, and the Area Offices are concerned.

The explanation accompanying each table gives, briefly, the nature of the data it contains. Special Programs (K-12), Summer Programs, and A.C.T. Fees tables are shown by school district. All other tables are shown by counties where a breakdown is given. The county totals were complied from the reports of each district participating in the program. All of the data of each individual district is on file in the office of the Division of Indian Education.

NUMBER OF DISTRICTS AND SCHOOLS. There were 251 schools located in 56 counties participating on the program for 1970-71.1/ Of the 251 schools, 27 were Basic Support and 224 were Special Service.

TAX RATE. All schools to receive Johnson-O'Malley funds are strongly encouraged to levy the State average millage to insure maximum local effort.

1/ 1970-71 is the qualifying year for fiscal year 1972.

# Exhibit "A" (1)

1	2	3	4	5	6	7
	Number	_	A11 St	udents	<u>India</u>	n Students
-	Of	Tax				
County	Schools	Rate	Enrolled	A.D.A.	Enrolled	A.D.A
Adair	13	25-35	4,467	3,904	1,435	1,286
Atoka	7	25-35	2,749	2,392	169	153
Blaine	4	35	2,402	2,099	293	261
Bryan	6	30-35	2,677	2,261	117	101
Caddo	9	30-35	6,055	5,047	731	644
Canadian	2	25-35	376	325	33	30
Carter	4	35	7,336	6,207	291	254
Cherokee	12	25-35	5,259	4,480	1,020	929
Choctaw	5	30-35	2,115	1,822	166	152
Cleveland	2	35	1,483	1,237	97	90
Coal	4	25-35	780	659	146	131
Comanche	8	35	2,954	2,500	401	352
Cotton	1	35	859	765	28	26
Craig	2	35	629	532	46	46 i
Creek	7	34-35	4,537	3,762	155	136
Custer	7	25-35	5,328	4,515	211	176
Delaware	9	25-35	4,927	4,066	1,131	981
Dewey	1	35	584	510	83	72
Garvin	3	32-35	1,648	1,410	36	34
Grady	1	30	362	332	18	17
Haskell	3	35	1,172	1,024	72	62
Hughes	6	35	2,702	2,384	343	313
Jackson	1	35	202	166	19	14
Johnston	5	35	1,508	1,253	139	127
Kay	3	35	8,269	7,170	242	190
Kingfisher	1	35	1,234	1,087	9	8
Kiowa	3	35	1,815	1,582	142	130
Latimer	4	35	1,970	1,676	144	127
LeFlore	5	35	3,607	3,066	268	233
Lincoln	2	35	1,821	1,537	84	71
Love	2	35	892	774	15	14
Marshall	3	35	1,833	1,609	103	93
Mayes	6	35	4,873	3,713	534	496
McClain	2	31-35	552	493	20	18
McCurtain	12	35	8,809	7,534	790	709
McIntosh	5	35	3,094	2,630	362	342
Murray	1	35	841	682	15	13
Muskogee	4	30-35	1,543	1,334	161	153
Noble	3	35	1,742	1,596	143	112
Okfuskee	6	35	2,281	1,944	375	335
Oklahoma	2	35	4,520	3,759	98	84

13 7 -

ENROLLMENT AND ATTENDANCE FOR 1970-71 TO COMPLY WITH STATE CONTRACT NO. GOOC14201591 FOR 1971-72

٠

ERIC Afull Taxt Provided by ERIC

# Exhibit "A" (1) Continued

1	2	3	4	5	6	7
	Number		<u>A11 St</u>	udents	India	nStudents
	Of	T ax				
County	Schools	Rate	Enroll	d A.D.A.	Enrolled	A.D.A.
Okmulgee	8	35	4,600	3,874	223	198
Osage	1	35	•	740	42	40
Ottawa	1	35	544	464	63	59
Pawnee	1	35		840	169	141
Payne	2	35	563	479	24	20
Pittsburg	5	30-35	2,835	2,459	289	251
Pontotoc	8	35	4,151	3,500	343	322
Pottawatomie	: 9	35	7,982	6,918	261	227
Pushmataha	4	35	2,404	2,01.2	165	153
Rogers	3	35	3,009	2,6.23	98	89
Seminole	13	35	6,760	5,618	756	677
Sequoyah	7	35	5,596	4,703	56 <b>7</b>	524
Tulsa	3	35-37	1,569	1,343	75	<b>7</b> 0
Wagoner	1	30	498	4.53	41	37
Washita	1	35	<b>3</b> 0 <b>9</b>	54.3	8	6
Total	253		155,465	132,141	13,809	12,329

ENROLLMENT AND ATTENDANCE FOR 1970-71 TO COMPLY WITH STATE CONTRACT NO. GOOC14201591 FOR 1971-72

Due to the annexing of some schools, who did not file reports, there is a decrease in the number of schools reporting.

26 schools are 40% or more Indian ADA, 13 of these are 50% or more.

NOTE: This Enrollment and Attendance Table is for the school year 1970-71, on which the payments for 1971-72 were made.

- 8 -

DKLAHDMA STATE DEPARTMENT DF EDUCATION INDIAN EDUCATION DIVISION

Table IE-5-A

,

# INDIAN ENRDLLMENT (JDM PARTICIPANTS ONLY) 1970 - 1971

.

ERIC Full Back Provided By ERIC

2         3         5         1         0         1         0         1         0         1         0							ľ		AGE :							ġ				Total	Total			ō	DRDPDUT	UTS			
20         20         20         20         0 <th>GRADE</th> <th>4</th> <th>S</th> <th>9</th> <th>-</th> <th>8</th> <th>6</th> <th>9</th> <th>=</th> <th>2</th> <th><u> </u></th> <th> 2 ;</th> <th>: ا تک</th> <th>9</th> <th>2</th> <th>2</th> <th>6</th> <th></th> <th>Transfers</th> <th>Compl</th> <th>Enroll.</th> <th>A</th> <th>8</th> <th>G</th> <th>A</th> <th>ш</th> <th>L</th> <th></th> <th>E</th>	GRADE	4	S	9	-	8	6	9	=	2	<u> </u>	 2 ;	: ا تک	9	2	2	6		Transfers	Compl	Enroll.	A	8	G	A	ш	L		E
0         30         077         338         7         1         1         0         0         0         0         430         63         150         100         0         0         31         300         315         70         1         1         0         0         1         1         0         0         0         130         63         150         10         0 <th>Kg.</th> <th>23</th> <th>591</th> <th>82</th> <th>-</th> <th>0</th> <th>0</th> <th>0</th> <th>0</th> <th></th> <th>0</th> <th>0</th> <th>0</th> <th>0</th> <th>С</th> <th>0</th> <th>8</th> <th>697</th> <th>32</th> <th></th> <th>7636</th> <th>5</th> <th>0</th> <th>0</th> <th>0</th> <th>0</th> <th>0</th> <th>0</th> <th>~</th>	Kg.	23	591	82	-	0	0	0	0		0	0	0	0	С	0	8	697	32		7636	5	0	0	0	0	0	0	~
0         1         33         70         7         1         5         0         0         10	-	0	Ő	1072	338	35 35	7	-	-	0	0	0	0	0	0	0	06	1484	83		11885	ۍ ت	-	0	0	e	-	0	~
0         0         32         5,5         382         6,8         5         1         0         0         137         59         1003         12.23         6         0         0         0         0         0         0         0         0         1         0         0         1         0         0         0         1         0         0         1         0         0         1         0         0         0         1         0         0         1         0         0         1         0	r.	C	0	37	- DG	335	02	1	• , -= !		0	0	0	0	c	0	8	1401	68		11403	~	0	c	0	0	0	0	5
0         0	'n	0	-0	0	32	8.8	382	63	- -	- 	·	0	0	0	0		8	1310	09		112:3	ဖ	0	0	0	-	0	0	-
0         0         0         0         0         0         10         0         10           10         0	4	С	0	- <del>-</del> -	Ċ	23	8-12	267	94	- a	 دی	• 	0	0	0	, c	8	1373	26		11203	6	э	0	С	0	0	ō	~
0         0         0         0         0         0         1331         531         5313         531         5313         531         5313         5313         5313         531         5313         531	 0	<b>_</b>	0	c	0	5	- <u>o</u>	923	. 75	<u>5</u>	یہ م	<u> </u> ;•	<u> </u>			0	9	1367	69		11234	~	3	0	0	-	С	0	, m
0         0         0         0         0         1         1         0         1347         55         1567         11745         6         2         0         2         1 <th1< th=""> <th1< th=""> <th1< th="">         1</th1<></th1<></th1<>	 	6	0	5	5	6	5	C: C:	7.35,	373	50		∔	~~	c	• •	00	1337	53		1,239		0	0		0		c	0
0         0	- · ·	0	0	0	c	5	- 	_	18	. 0/	438	2	26	4		-	8	1347	55		11745		2	0	0	~	0	~	<b>₽</b>
1/1       0       0       1       6       1       5       1       0       0       6       1       63       112       0 <td>່ຕ</td> <td>0</td> <td>0</td> <td>:</td> <td>0</td> <td>c</td> <td>0</td> <td></td> <td>. 7</td> <td></td> <td>63-1</td> <td>330</td> <td>14</td> <td>35</td> <td>2</td> <td></td> <td></td> <td>1329</td> <td>74</td> <td></td> <td>  </td> <td></td> <td>2</td> <td>0</td> <td>2</td> <td>-</td> <td>0</td> <td>4</td> <td>2</td>	່ຕ	0	0	:	0	c	0		. 7		63-1	330	14	35	2			1329	74				2	0	2	-	0	4	2
40      7       1191       1.7.4       770.       7.15       1238       7.21       1.33       5.75       147       35       4       2       1290       1902       99715       70       4       0       2       9       2       6       2       0       3       1       1709       5/15       11002       99715       70       4       1       6       2       0       3       1       1       1709       5/15       1002       99715       70       4       1       2       6       3       1       1       1709       5/15       13       4       1       6       2       0       3       1 <t< td=""><td>EI. Uq</td><td> ∶</td><td>0</td><td>8</td><td>· ·</td><td></td><td>·;</td><td></td><td> ع</td><td></td><td></td><td> . ເກ</td><td>;; ;;</td><td>0</td><td></td><td>c'</td><td>8</td><td>64</td><td></td><td>63</td><td>412</td><td>0</td><td>o</td><td>0</td><td>0</td><td>0</td><td>0</td><td>0</td><td>0</td></t<>	EI. Uq	 ∶	0	8	· ·		·;		 ع			 . ເກ	;; ;;	0		c'	8	64		63	412	0	o	0	0	0	0	0	0
$ \begin{array}{cccccccccccccccccccccccccccccccccccc$	Total Et	Ş	1	1611		10			1338-	1	~	525	142	÷	<b>0</b> 0	<del>ر</del> .	· •	1709	9/9			1	4	0	~	G	~	9	8
0         0	 ว	5	0		с	0	. 0		0	ົວ	1	643	471	(را	30.5		2	1289	33		1		4		9	2	0	m	53
0       0	ģ	5	0	C	C	ີ. ແ ເ	1	c	Ċ	- c	.,	8	609	37.)	135		4	1192	09	• ••	•••••	; 	6	പ		2	0	9	9
0         0	! =	Ċ	c	0	3	. 5	' ä	5			5	•	37	543	257	/9/	21	930	48	•			<u>5</u>	ۍ ا	m	2	-	9	우
0         0	2		0	-0	- c	. 0	<del>.</del>	5	ē		0	0	~	Ē	4:0	243	80	806	<b>G</b>				2	80	~	~	0	2	40
0         0         0         0         0         0         0         58         652         1064         1078         3/4         346         1077         4219         210         3679         42870         39         40         12         8         1         17           40         621         1191         1273         1296         1345         1294         1296         1217         1206         1119         882         349         108         15928         785         14681         142583         109         44         16         16         3         23	Sec. Uo.	0	0	ā	0	0	0	; 0	0	: 	 :	0	0	0	0	-	8	2	0		1	0	0	0	0	C	0	0	0
40 621 1191 1273 1296 1345 1353 1338 1294 1205 1217 1206 1119 882 349 108 15928 785 14681 112585 109 44 19 14 16 3 23	Fotal Sec	0	0	. 0	0	Э	0	0			22	652		0/8	8/4	346	6	4219	210				40	₫ ;	2	8		=	5
	Total	40	621	161	1273	1296	1345	135.3	1338		295	· .	206	6111	882	349	80	15928		1	1	1 1	44	Q	4	9	6		234
		-					•	•			- :				:	1													

INDIANS DNLY GRADUATES Bth Grade 1,225 12th Grade 712

AVERAGE DAILY ATTENDANCE Elementary 10,859 High School 4,067

DROPDUT-CODE 109 A Withdrawn By Parent 44 B Marriage 19 C Employment 14 D Detailed By Law Agencys 16 E Uhress 3 F Death 23 G Expelled 234 H Other

<u>15</u>

- 9 -

EXPLANATION Re: IE-5-A

#### KEY TO INDIAN ENROLLMENT, FORM IE-5-A

- 1/ Students known to have re-enrolled in another school of any type. Alphabetical keys for dropouts as follows:
  - (a) with-drawn by parents
  - (b) marriage
  - (c) employment
  - (d) detained by law agencies
  - (e) illness
  - (f) death
  - (g) expelled
  - (h) other

Note that each column, EXCEPT at the extreme right, is for Johnson-O'Malley assisted Indian students only. The extreme right column is total enrollment of all students, regardless of ethnic group, enrolled in Johnson-O'Malley participating schools.

In the second column from the extreme right, TOTAL COMPL., means the total completing the GRADE.

The difference in <u>total enrollment and average daily attendance</u>, shown on the regular Attendance and Enrollment Table, Exhibit "A" (1) in the two reports, and the Enrollment (Age-Grade-Dropout) Table, is due to a few Johnson-O'Malley schools including some pupils residing in town, and several schools not filing IE-5-A reports. PAYMENTS are made on the basis of the ENROLLMENTS as shown on the Enrollment and Attendance Table Exhibit "A" (1).

<u>1610</u>

.

EXPENDITURES OF CONTRACT FUNDS FOR ADMINISTRATION AND

.

# SUPERVISION TO COMPLY WITH STATE CONTRACT NO. GOOC 14201887

Administration and Supervision:

A. Salaries--4 employees

	(Director, secretary, steno- clerk, clerk typist)	\$ <u>31,100.30</u>	
	Total Administration		\$31,100.30
в.	Annuities	\$ 1,650.00	
c.	Social Security Expense	1,448.28	
D.	Supplies, Equipment & Mainteance	3,277.15	
Ε.	Travel & Communications	2,365.50	
F.	State Insurance Plan & Un-		
	employment compensation	832.11	
G.	Teachers' Retirement	836.77	\$ <u>10.409.81</u>

TOTAL

\$41.510.11

.

# JOHNSON-O'MALLEY FUNDS

# ALLOCATED TO THE PUBLIC SCHOOLS FOR 1971-72

	County
County	Total
Adair	\$ 210,388.36
Atoka	9,241.00
Blaine	51,767,00
Bryan	16,074.50
Caddo	164,800.48
Canadian	229.00
Carter	36,377.84
Cherokee	118,531.73
Choctaw	5,888.69
Cleveland	20,396.00
Coal	36,958,00
Comanche	55,248.83
Cotton	1,197.00
Craig	377.00
Creek	909.00
Custer	22.649.50
Delaware	130.606.29
Dewey	9,760.00
Garvin	255.00
Grady	154.00
Haskell	567.00
Hughes	37,231.00
Jackson	126.00
Johnston	34,944.00
Kay	34,714.00
Kingfisher	5,333.00
Kiowa	16,783.00
Latimer	1.064.00
LeFlore	33,821.44
Lincoln	618.00
Love	208.00
Marshall	1,155.00
Mayes	42.830.00
McClain	151.00
McCurtain	95,967.17
NcIntosh	44,520.50
Murray	124.00
Muskogee	1.045.00
Noble	5.465.00
Okfuskee	62.249.95
Oklahoma	723.00
Okmulgee	28,330.75
Osage	8,616.00
Ottawa	507.00
Pawnee	14.516.31
Payne	447.00



# Exhibit "A" (3) Continued

•

# JOHNSON-O'MALLEY FUNDS

ALLOCATED TO THE PUBLIC SCHOOLS FOR 1971-72

	County
County	Total
ittsburg	\$ 29,973.10
Pontotoc	63,400.55
ottawatomie	17,457.64
Pushmataha	19,970.00
ogers	661.00
Seminole	146,965.29
equoyah	70,883.54
illman	18.00
ulsa	7,572.00
lagoner	312.00
Vashita	43.00

Exhibit "B"

.

•

# FINANCIAL STATEMENT

,

# Indian Education Funds For the fiscal year ending June 30, 1972

Cash. June 30, 1971 (State Education Contract Working Fund) Receipts and Working Fund Re-sale of Used Furniture Total Receipts and Working Fund		\$ 183,331.22 1.901,636.00 320.19 \$2.085.287.41
Disbursements:		
Administration\$ 32.750.30Social Security Expense1,448.28State Insurance & Un-832.11Travel & Communications2,365.50Supplies - Equipment3,277.15Matching Retirement836.77Schools:		\$ 41.510.11
Special Services Lunches Reimbursement for Basic Support Schools (Ex. "E") \$ 8,028.00 Special Services Schools Lunches (Ex. "F") 98,584.00 Other Special Services 8.544.35 Boarding Schools (Ex. "D-1") Special Programs (Ex. "D-2") 1,677,007.48 Summer Programs (Ex. "D-3) 191.041.00	\$ 28,533.00	·
	1,984,425.83	2,012,958.83
TOTAL CASH DISBURSEMENTS		\$2,054,468.}4
Cash, June 30, 1972		
		\$30,818.47

# INDIAN EDUCATION FUNDS ALLOCATED IN ACCORDANCE WITH THE STATE CONTRACT BY COUNTIES, FOR BASIC SUPPORT, FOR FISCAL YEAR 1972

1	2	
	Basic	
County	Support	
Adair	\$ 682.00	
Atoka	978.00	
Bryan	969.00	
Carter	2,001.00	
Cherokee	749.00	
Choctaw	3,026.00	
Coal	1,170.00	
Delaware	9,386.00	
Hughes	208.00	
Johnston	540.00	
Love	105.00	
Marshall	340.00	
Mayes	600.00	
McCurtain	4,602.00	
Payne	272.00	
Pontotoc	1,145.00	
Pushmataha	1,152.00	
Sequoyah	608.00	
TOTAL	\$28,533.00	

27 schools



ALLOCATION OF CONTRACT FUNDS FOR OTHER SPECIAL SERVICES, 1971-72

County	School	Am't. for Supplies	Misc.	County Total
Carter Comanche McIntosh Pittsburg	Ardmore Lawton Eufaula Hartshorne	\$1,972.70 1,689.11 626.44 2,620.10	\$1,972.70 1,689.11 626.44 \$1,636.001/ 4,256.10	\$1,972.70 1,689.11 626.44 4,256.10
Total Board	Total Boarding Schools	\$ <u>6,908.35</u>	\$1,636.00	\$8,544.35

<u>1</u>/ Title I Special Program

22 16 -

.

•

.

•

ERIC Pullest Provided by ERIC

# K - 12 ALLOCATION OF CONTRACT FUNDS FOR SPECIAL PROGRAMS, 1971-72

•

TeacherTeacherTeacherReadinSupt.SalaryAide Sal.Spec.Supt. $7.579.00$ $2,250.00$ $960.$ $0.00.00$ $2,015.00$ $1,000.$ $1,000.00$ $2,015.00$ $1,000.$ $1,600.07$ $9,468.07$ $3,356.$ $1,600.07$ $9,468.07$ $3,356.$ $1,600.07$ $9,468.07$ $3,356.$ $1,600.07$ $9,468.07$ $3,356.$ $1,600.07$ $9,468.07$ $3,356.$ $1,287.05$ $7,101.00$ $-0 2,943.00$ $8,617.04$ $-0 2,943.00$ $8,617.04$ $-0 1,287.05$ $7,101.00$ $-0 1,287.05$ $8,955.53$ $-0 14,395.00$ $8,955.53$ $-0 14,395.00$ $15,786.00$ $-0 0 -0 2,104.00$ $-0 0 -0 2,104.00$ $-0 0 -0 -0 -0 0 -0 -0 -0 0 0,7101.00$ $-0 0 -0 -0 0 -0 -0 0 -0 -0 0 -0 -0 0 0,7101.00$ $-0 0 0,7101.00$ $-0 0 0,7100$ $0,00$ $0 0,7100$ $0,00$ $0 0,7100$ $0,00$ $0 0,7100$ $0,00$ $0 0,7100$ $0,00$ $0 0,000$					_	Guidance		
Adair         Adair Co. Supt.         S         -0-         \$         -0-         \$         -0-         \$         -0-         \$         -0-         \$         -0-         \$         -0-         \$         >	County	Schoet	Teacher Salary	Teacher Aide Sal.	Reading & Spec. Ed.	& Counseling	Misc.	Total
Depository Fund       \$ -0-       \$ -0-       \$ -0-       \$ 960         Westly       7.579.00       2.2550.00       960         Westly       7.579.00       2.015.00       1,000         Revine       1,000.07       9,468.09       3,356         Maryetta       3,137.40       7.059.00       3,356         Naryetta       3,137.40       7.059.00       -0-         Rocky Mt.       6,878.00       8,617.04       -0-         Rocky Mt.       2,943.00       8,617.04       -0-         Rocky Mt.       2,943.00       8,617.04       -0-         Zion       4,683.00       7,101.00       -0-         Dahlonegah       5,437.13       9,154.36       -0-         Zion       8cll       2,430.00       8,617.04       -0-         Atoka       Harmony       -0-       2,250.00       -0-         Baline       Bentley       -0-       2,530.00       -0-         Blaine       Vatongale       1,721.00       2,104.00       -0-         Bryan       Bentley       -0-       2,550.00       -0-         Bryan       Bentley       -0-       2,250.00       -0-         Bryano       <	Adair							
Skelly       7.579.00       2.250.00       960         westville       -0-       -0-       -0-         Westville       1,000.00       2.015.00       1,000         Pawine       1,600.00       2.015.00       1,000         Rocky Mt.       6,878.00       2,0468.00       -0-         Rocky Mt.       6,878.00       2,0450.00       -0-         Stilwell       2,943.00       8,017.04       -0-         Stilwell       2,943.00       8,017.04       -0-         Zion       4,683.00       7,010.00       -0-         Zion       4,683.00       7,101.00       -0-         Zion       4,683.00       7,103.00       -0-         Atoka       Harmony       -0-       2,437.13       9,154.36       -0-         Rell       9,986.00       1,395.00       -0-       -0-         Atoka       Harmony       -0-       2,550.00       -0-         Bentley       -0-       2,500.00       -0-       -0-         Banne       Watopa       -0-       2,550.00       -0-         Banne       Watopa       -0-       2,500.00       -0-         Banne       Watopa       -0-		Depository Fund	-0-			\$ -0-	\$ 1.198.00 1/	\$ 1,198,00
Westville       -0-       6.760.38       -0-         Christie       1,000.07       2.015.00       1,000         Peavine       3,1356       0.       -0-         Rocky Mt.       5,437.00       8,617.04       -0-         Rocky Mt.       5,437.00       8,617.04       -0-         Stilwell       2,943.00       8,617.04       -0-         Stilwell       2,943.00       7,101.00       -0-         Zion       4,683.00       7,101.00       -0-         Zion       1,287.05       7,103.00       -0-         Zion       9,154.36       -0-       -0-         Atoka       Harmony       -0-       2,530.00       -0-         Atoka       Harmony       -0-       2,630.00       -0-         Rentley       -0-       2,530.00       -0-         Banine       Watonga       1,721.00       2,104.00       -0-         Bryan       5.10       7,101.00       -0-       -0-         Caddo       Ft. Cobb       1,725.00       -0-       -0-         Bryan       5.10       7,101.00       -0-       -0-         Caddo       Ft. Cobb       7,500       0,101.00		Skelly		2,250.				-
Christie       1,000.00       2,015.00       1,000         Peavine       1,600.07       9,468.07       3,356         Maryetta       3,137.40       7,059.00       -0-         Rocky Mt.       6,878.00       8,617.04       -0-         Rocky Mt.       5,437.13       9,154.36       -0-         Zion       4,683.00       7,101.00       -0-         Dahlonegah       5,437.13       9,154.36       -0-         Cave Springs       1,287.05       7,103.00       -0-         Rell       9,986.00       1,287.05       -0-         Atoka       Harmony       -0-       2,250.00       -0-         Atoka       Harmony       -0-       2,250.00       -0-         Balaine       Watonga       1,721.00       2,104.00       -0-         Barine       Vatongale       1,721.00       2,104.00       -0-         Caddo       Fr. Cobb       1,721.00       2,104.00       -0-         Bryan       Silo       -0-       0,976.00       -0-         Caddo       Fr. Cobb       0,975.00       2,101.00       -0-         Bryan       Silo       -0-       0,975.00       -0-         C		Westville	-0-	6,760.38	-0-	-0-	-	6.760.38
Peavine       1,600.07       9,468.00       3,356         Maryetta       3,137.40       7,059.00       -0-         Rocky Mt.       6,878.00       4,500.00       -0-         Stilwell       2,943.00       8,617.04       -0-         Ston       2100       4,683.00       7,101.00       -0-         Zion       247.13       9,154.36       -0-         Zata       5,437.13       9,154.36       -0-         Cave Springs       1,287.00       8,917.04       -0-         Bell       9,986.00       8,955.53       -0-         Bentley       -0-       2,630.00       -0-         Bannoy       -0-       2,530.00       -0-         Bannoy       -0-       2,550.00       -0-         Bannoy       -0-       2,250.00       -0-         Bannoy       -0-       2,250.00       -0-         Canton       10,976.00       7,101.00       -0-         Bryan       Silo       -0-       -0-         Caddo       Apache       1,047.86       5,087.00         Fr. Cobb       7,101.00       7,101.00       -0-         Caddo       Apache       1,047.86       5,230.0		Christie	1,000.00	2,015.00	1,000.00	-0-	1,194.20 $2/$	5,209.20
Naryetta 3,137.40 7,059.00 -0- Stilwell 2,943.00 8,617.04 -0- Stilwell 2,943.00 8,617.04 -0- Zion 4,683.00 7,101.00 -0- Cave Springs 14,395.00 8,955,533 -0- Rell 9,986.00 15,786.00 -0- Atoka Harmony -0- 2,530.00 -0- Blaine Watonga 1,721.00 2,250.00 -0- Carten 1,721.00 2,104.00 -0- Bryan Silo -0- 0- 3,857 Caddo Apache 1,721.00 7,101.00 -0- Bryan Silo -0- 0- 0- 0- 0- Canton 10,976.00 7,101.00 -0- Canton 10,976.00 7,101.00 -0- Bryan Silo -0- 0- 0- 0- 0- Canton 2,250.00 -0- Bryan Silo -0- 0- 0- 0- 0- Canton 2,150.00 -0- Bryan Silo -0- 0- 0- 0- Canton 2,169.83 3,1838.00 -0- Bennington 2,169.83 3,1838.00 -0- Bennington 2,169.83 3,1838.00 -0- Bennington 2,169.83 3,1838.00 -0- Binger 2,169.83 3,1838.00 -0- Binger 2,169.83 3,1838.00 -0- Binger 2,169.83 3,180.00 -0- Binger 2,169.83 3,180.00 -0- Binger 2,169.83 3,189.00 -0- Binger 0,210.93 3,702 -0- Binger 0,231.00 2,630 0,000 -0- Binger 0,000 0,000 0,000 -0- Binger 0,000 0,000 0,000 -0- Binger 0,000 0,000 0,000 0,000 0,000 -0- Binger 0,000 0,000 0,000 0,000 0,000 -0- Binger 0,000 0,000 0,000 0,000 0,000 0,000 0,00		Peavine	1,600.07	9,468.CI)	3,356.00	-0-		424.
Rocky Mt.       6,878.00       4,500.00       -0-         Stilwell       2,943.00       8,617.04       -0-         Zion       bahlonegah       5,437.13       9,154.36       -0-         Dahlonegah       5,437.13       9,154.36       -0-         Cave Springs       1,287.05       7,101.00       -0-         Rell       9,986.00       15,786.00       -0-         Atoka       Harmony       -0-       2,250.00       -0-         Rell       9,986.00       15,786.00       -0-         Atoka       Harmony       -0-       2,250.00       -0-         Bentley       -0-       2,250.00       -0-         Lane       -0-       2,250.00       -0-         Braine       Vatonga       1,721.00       2,104.00       -0-         Canton       10,976.00       7,101.00       -0-         Bryan       5ilo       -0-       -0-       -0-         Caddo       Apache       1,721.00       2,104.00       -0-         Caddo       Apache       1,721.00       2,104.00       -0-         Caddo       Apache       1,721.00       2,104.00       -0-         Caddo       Ap		Maryetta	3,137.40	7,059.00	-0-	-0-	3,800.00 3/	13,996.40
Stilwell       2,943.00       8,617.04       -0-         Zion       Dahlonegah       5,437.13       9,154.36       -0-         Zion       Greasy       1,287.05       7,101.00       -0-         Gave Springs       1,287.05       7,101.00       -0-         Greasy       14,395.00       8,955.53       -0-         Atoka       Harmony       -0-       2,250.00       -0-         Atoka       Harmony       -0-       2,250.00       -0-         Bentley       -0-       2,250.00       -0-         Lane       -0-       2,250.00       -0-         Brane       Vatonga       1,721.00       2,104.00       -0-         Canton       10,976.00       7,101.00       -0-         Bryan       Silo       -0-       -0-       -0-         Caddo       Apache       1,721.00       2,104.00       -0-         Ryan       Silo       -0-       -0-       -0-         Canton       10,976.00       7,101.00       -0-         Canton       Silo       7,101.00       -0-         Ryan       Silo       -0-       -0-       -0-         Caddo       Apache		Rocky Mt.	6,878.00	, 500	-0-	-0-		12,803.00
Zion       2,437.13       9,154.36       -0-         Dahlonegah       5,437.13       9,154.36       -0-         Cave Springs       1,287.05       7,101.00       -0-         Greasy       14,395.00       8,955.53       -0-         Rell       9,986.00       15,786.00       -0-         Atoka       Harmony       -0-       2,250.00       -0-         Lane       -0-       2,250.00       -0-         Bentley       -0-       2,250.00       -0-         Lane       -0-       2,250.00       -0-         Bantley       -0-       2,250.00       -0-         Congdate       1,721.00       2,104.00       -0-         Bryan       Silo       7,101.00       -0-         Bryan       Silo       -0-       -0-       -0-         Caddo       Apache       1,047.86       5,087.00       -0-         Ryan       Silo       -0-       -0-       -0-         Caddo       Apache       1,047.86       5,087.00       -0-         Ryan       Silo       755.00       5,23.00       -0-         Caddo       Apache       1,047.86       5,723.00       -0-     <		Stilwell	2,943.00	8, ó17.04	-()-	-0-	$6.556.20$ $\overline{3}/$	18,116.24
Dahlonegah       5,437.13       9,154.36       -0-         Cave Springs       1,287.05       7,103.00       -0-         Greasy       14,395.00       8,955.53       -0-         Bell       9,986.00       15,786.00       -0-         Atoka       Harmony       -0-       2,250.00       -0-         Atoka       Harmony       -0-       2,250.00       -0-         Bentley       -0-       2,250.00       -0-         Bentley       -0-       2,250.00       -0-         Bentley       -0-       1,721.00       2,104.00       -0-         Canton       1,721.00       2,104.00       -0-         Bryan       5ilo       -0-       -0-       -0-         Caddo       Apache       1,047.86       5,280.50       -0-         Caddo       Apache       1,047.86       5,281.00       -0-         Caddo       Ft. Cobb       7,55.00       3,361       -0-         Bennington       10,976.00       1,263.00       -0-         Bennington       1,047.86       5,280.50       -0-         Caddo       Ft. Cobb       755.00       5,723.00       -0-         Ringer       6		Zion	4,683.00		-0-	-0-	$430.00 \overline{2}/$	12,214.00
Cade Springs       1,287.05       7,103.00       -0-         Atoka       Harmony       -0-       2,576.00       -0-         Atoka       Harmony       -0-       2,576.00       -0-         Atoka       Harmony       -0-       2,250.00       -0-         Bentley       -0-       1,721.00       2,104.00       -0-         Canton       1,721.00       2,104.00       -0-       -0-         Bryan       510       -0-       -0-       -0-       -0-         Caddo       Ft. Cobb       10,976.00       7,101.00       -0-         Bennington       -0-       -0-       -0-       -0-         Caddo       Ft. Cobb       7,101.00       3,361       -0-         Bennington       10,976.00       7,101.00       -0-         Caddo       Ft. Cobb       7,107.00       1,263.00       -0-         Reve       S,087.00       7,230.00       -0-	_	Dahlonegah	5,437.13	•	-0-	-0-	$1,660.00 \overline{2}/$	
Atoka       I4,395.00       8,955.53       -0-         Atoka       Harmony       -0-       2,250.00       -0-         Lane       -0-       2,250.00       -0-         Bentley       -0-       2,550.00       -0-         Bentley       -0-       2,550.00       -0-         Bentley       -0-       2,550.00       -0-         Bentley       -0-       2,550.00       -0-         Bentley       -0-       1,721.00       2,104.00       -0-         Longdale       1,721.00       2,104.00       -0-         Canton       10,976.00       7,101.00       -0-         Bryan       Silo       -0-       -0-       -0-         Caddo       Apache       1,0,976.00       7,101.00       -0-         Bennington       -0-       -0-       -0-       -0-         Caddo       Apache       1,047.86       5,200.50       -0-         Rennington       -0-       -0-       -0-       -0-         Lookeba-Sickles       3,150.00       1,263.00       -0-         Redo       Apache       1,047.86       5,223.00       -0-         Rokeba-Sickles       3,150.00	1	Cave Springs	1,287.05	7,103.00	-0-	5,220.00	400.00	010.
Bell       9,986.00       15,786.00       -0-         Harmony       -0-       2,250.00       -0-         Lane       -0-       2,250.00       -0-         Bentley       -0-       2,250.00       -0-         Bentley       -0-       2,250.00       -0-         Bentley       -0-       2,250.00       -0-         Carton       10,520.00       -0-       -0-         Canton       10,976.00       7,101.00       -0-         Geary       -0-       4,735.00       -0-         Canton       10,976.00       7,101.00       -0-         Silo       -0-       -0-       3,857         Bennington       10,976.00       7,101.00       -0-         Silo       -0-       -0-       -0-         Silo       -0-       -0-       -0-         Apache       1,047.86       5,200.50       -0-         Apache       1,047.86       5,723.00       -0-         Ringer       6,731.00       3,838.00       -0-         Binger       6,731.00       3,838.00       -0-         Boone       3,248.00       2,4,730.00       -0-         Boone       3,	7	Greasy	14,395.00	8,955.53	-0-	-0-	$1,066.00 \overline{2}/$	24,416.53
Harmony $-0 2,250.00$ $-0-$ Lane $-0 2,630.00$ $-0-$ Bentley $-0 2,550.00$ $-0-$ Bentley $-0 2,250.00$ $-0-$ Longdale $1,721.00$ $2,104.00$ $-0-$ Canton $0,976.00$ $7,101.00$ $-0-$ Geary $-0 0,976.00$ $7,101.00$ Silo $0 0 0-$ Silo $7,23.00$ $0-$ Apache $1,047.86$ $5,087.00$ Ft. Cobb $755.00$ $5,723.00$ Rudarko $2,169.83$ $24,880.00$ Ringer $6,731.00$ $24,730.00$ Binger $0 0-$ Boone $-0 0-$ Broxton $2,630.00$ $0-$ Broxton $0 0-$ Broxton $0,00$ $0-$ Broxton $0 0-$ Broxton $0 0-$ Broxton $0 0-$ Broy $0 0-$ Broy $0 0-$ Broy $0 0-$	_	Bell	9,986.00	15,786.00	-0-	-0-		30,998.00
Lane $-0 2,630.00$ $-0-$ Bentley $-0 2,250.00$ $-0-$ Bentley $-0 2,250.00$ $-0-$ Longdale $1,721.00$ $2,104.00$ $-0-$ Geary $-0 4,735.00$ $-0-$ Geary $-0 4,735.00$ $-0-$ Geary $-0 4,735.00$ $-0-$ Silo $-0 -0 3,857$ Bennington $-0 -0 3,857$ Bennington $-0 -0 3,857$ Bennington $-0 -0 -0-$ Apache $1,047.86$ $5,087.00$ $3,361$ Ft. Cobb $755.00$ $5,723.00$ $-0-$ Anadarko $2,169.83$ $24,880.00$ $-0-$ Binger $6,731.00$ $3,838.00$ $-0-$ Broxton $8.152.80$ $2,630.00$ $-0-$ Broxton $-0 0 -0-$ Broxton $-0 0 -0-$ Broxton $-0 0 -0-$ Broxton $-0 0-$ Broxton $-0 0-$ Broxton $-0 0-$ Broxton $-0 0-$ Broxton $0 0-$ Broxton $-0 0-$ Broy $-0 0-$ Broy $0 0-$ Broy $0-$	Atoka	Нагтопу	-0-	2,250.00	-0-	-0-	I 101	2,250.00
Bentley $-0 2,250.00$ $-0-$ c Watonga $-0 10,520.00$ $-0-$ Longdale $1,721.00$ $2,104.00$ $-0-$ Gcary $-0 4,735.00$ $-0-$ Granton $10,976.00$ $7,101.00$ $-0-$ Silo $-0 -0 3,857$ Bennington $-0 -0 3,857$ Bennington $-0 -0 3,857$ Bennington $-0 -0 3,361$ Ft. Cobb $7,55.00$ $5,723.00$ $-0-$ Apache $7,55.00$ $5,723.00$ $-0-$ Anadarko $2,169.83$ $24,880.00$ $-0-$ Binger $3,248.00$ $3,838.00$ $-0-$ Broxton $8.152.80$ $2,630.00$ $-0-$		Lane	-0-	2,630.00	-0-	-()-	-0-	2,630.00
c Watonga $-0$ - $0$ [0, 520.00 $-0$ - Longdale $1,721.00$ $2,104.00$ $-0$ - Geary $-0$ - $4,735.00$ $-0$ - Geary $-0$ - $0$ - $3,857$ Ganton $10,976.00$ $7,101.00$ $-0$ - Silo $-0$ - $0$ - $0$ - $0$ - $0$ - Silo $-0$ - $0$ - $0$ - $0$ - $0$ - $0$ - Apache $1,047.86$ $5,087.00$ $3,361$ Ft. Cobb $755.00$ $5,723.00$ $-0$ - $0$ - Lookeba-Sickles $3,150.00$ $1,263.00$ $-0$ - Anadarko $2,169.83$ $24,880.00$ $-0$ - Binger $6,731.00$ $3,838.00$ $-0$ - Binger $6,731.00$ $24,730.00$ $-0$ - Broxton $8,152.80$ $2,630.00$ $-0$ -		Bentley	-0-	2,250.00	-0-	-0-	-0-	2,250.00
Longdale $1,721.00$ $2,104.00$ $-0-$ Geary $-0 4,735.00$ $-0-$ Geary $-0 4,735.00$ $-0-$ Silo $-0 -0 3,857$ Bennington $-0 -0 3,361$ Apache $1,047.86$ $5,087.00$ $3,361$ Ft. Cobb $755.00$ $5,723.00$ $-0-$ Apache $1,047.86$ $5,087.00$ $3,361$ Ft. Cobb $755.00$ $5,723.00$ $-0-$ Anadarko $2,169.83$ $24,880.00$ $-0-$ Binger $3,248.00$ $24,730.00$ $-0-$ Broxton $8.152.80$ $24,730.00$ $-0-$ Broxton $-0 1,889.99$ $3,702$	Blaine	Watonga	-0-	10,520.00	-0-	-0-	-0-	10,520.00
Geary $-0^ 4,735.00$ $-0^-$ Canton $10,976.00$ $7,101.00$ $-0^-$ Silo $-0^ -0^ -0^ 3,857$ Bennington $-0^ 5,200.50$ $3,361$ Apache $1,047.86$ $5,087.00$ $3,361$ Ft. Cobb $755.00$ $5,723.00$ $-0^-$ Anadarko $755.00$ $5,723.00$ $-0^-$ I.ookeba-Sickles $3,150.00$ $1,263.00$ $-0^-$ Binger $2,169.83$ $24,880.00$ $-0^-$ Binger $3,248.00$ $24,730.00$ $-0^-$ Broxton $8.152.80$ $2,630.00$ $-0^-$		Longdale	1,721.00	2,104.00	-0-	-0-	600.00 2/	4,425.00
Canton $10, 976.00$ $7, 101.00$ $-0-$ Silo $-0 -0 3, 857$ Bennington $-0 5, 200.50$ $-0-$ Apache $1, 047.86$ $5, 087.00$ $3, 361$ Ft. Cobb $755.00$ $5, 723.00$ $-0-$ Lookeba-Sickles $3, 150.00$ $1, 263.00$ $-0-$ Anadarko $2, 169.83$ $24, 880.00$ $-0-$ Binger $6, 731.00$ $3, 838.00$ $-0-$ Boone $-0 1, 248.00$ $24, 730.00$ $-0-$ Broxton $8.152.80$ $2, 630.00$ $-0-$		Geary		4,735.00	-0-	-0-		4,735.00
Silo $-0^ -0^ 3,857$ Bennington $-0^ 5,200.50$ $-0^-$ Apache $1,047.86$ $5,087.00$ $3,361$ Ft. Cobb $755.00$ $5,723.00$ $-0^-$ Lookeba-Sickles $3,150.00$ $1,263.00$ $-0^-$ Anadarko $2,169.83$ $24,880.00$ $-0^-$ Binger $6,731.00$ $3,838.00$ $-0^-$ Boone $-0^ 1,283.00$ $-0^-$ Broxton $8,152.80$ $2,630.00$ $-0^-$		Canton	10,976.00	7,101.00	-0-	-0-	1,845.00 3/	19,922.00
Bennington $-0 5,200.50$ $-0-$ Apache $1,047.86$ $5,087.00$ $3,361$ Ft. Cobb $755.00$ $5,723.00$ $-0-$ Lookeba-Sickles $3,150.00$ $1,263.00$ $-0-$ Anadarko $2,169.83$ $24,880.00$ $-0-$ Ringer $6,731.00$ $3,838.00$ $-0-$ Binger $3,248.00$ $24,730.00$ $-0-$ Boone $-0 1,889.99$ $3,702$ Broxton $8,152.80$ $2,630.00$ $-0-$	Bryan	Silo	-0-	-0-	3,857.00	-0-	•	3,857.00
Apache1,047.865,087.003,361Ft. Cobb755.005,723.00-0-Lookeba-Sickles3,150.001,263.00-0-Anadarko2,169.8324,880.00-0-Binger6,731.003,838.00-0-Carnegie3,248.0024,730.00-0-Boone-0-1,889.993,702Broxton8,152.802,630.00-0-		Bennington	-0-	5,200.50	-0-	4,023.00	-0-	9,223.50
755.00 5,723.00 -0- ickles 3,150.00 1,263.00 -0- 2,169.83 24,880.00 -0- 6,731.00 3,838.00 -0- 3,248.00 24,730.00 -0- -0- 1,889.99 3,702 8,152.80 2,630.00 -0-	Caddo	Apache	1,047.86	5,087.00	3,361.00	3,373.00	1,000.00 2/	13,868.86
ickles 3,150.00 1,263.00 -0- 2,169.83 24,880.00 -0- 6,731.00 3,838.00 -0- 3,248.00 24,730.00 -0- -0- 1,889.99 3,702 8,152.80 2,630.00 -0-		Ft. Cobb	755.00	5,723.00	-0-	-0-	2,000.00 <u>2</u> /	8,478.00
2,169.83 24,880.00 -0- 6,731.00 3,838.00 -0- 3,248.00 24,730.00 -0- -0- 1,889.99 3,702 8,152.80 2,630.00 -0-		Lookeba-Sickles	3,150.00	1,263.00	- -	2,100.00	-0-	6,513.00
6,731.00 3,838.00 -0- 3,248.00 24,730.00 -0- -0- 1,889.99 3,702 8,152.80 2,630.00 -0-		Anadarko	2,169.83	24,880.00	-0-	5,875.00	-0-	32,924.83
3,248.00 24,730.00 -0- -0- 1,889.99 3,702 8,152.80 2,630.00 -0-		Binger	6,731.00		-0-	-0-	-0-	10,569.00
-0- 1,889.99 3,702 8,152.80 2,630.00 -0-		Carnegie	3,248.00	•	-0-	3,472.00	7,000.00 4/	38,450.00
8,152.80 2,630.00		Boone	-0-	1,889.99	3,702.00	3,868.00	-0-	9,459.99
		Broxton	8,152.80	2,630.00	-0-	-0-	-0-	10,782.80
-0- 2,064.00		Gracemont	-0-1	2,064.00	-0-	-0-	-0-	2,064.00

K - 10

•

.

MLIOCATION OF CONTRACT FORDS FOR SPECTAL PROGRAMS, 1071-72

County	Schoo I	Teacher Salary	Teacher Aide Sal.	Remedial Reading 2 Spec. Ed.	Guidance Å Counseling	Misc.	Total
		C J	- - -		c v		¢ 30.654.00
רטו ובו	unit of d		-		0	780 00 2/	-
	Dickson		6.674.14	0-	-0-		6.674.14
Cherokee	Hulbert	1,653.00	10,520.00	-()-	2,755.00	00.0	16,178.00
	Lost City	8,366.62	7,890.00	7,549.00	-0-	$400.00 \overline{2}/$	24,205.62
	Shady Gove	-0-	2,367.00	-0-	-0-	-0-	2,367.00
	Peggs	-0-	1,841.00	-()-	-0-	-0-	1,841.00
	Grandview	2,204.00	6,391.00	-0-	-0-	1,625.00 2/	10,220.00
و ب	Tahlequah	7,962.00	-0-	-0-	12,549.00	-0-	20,511.00
<b>5</b> 7	Briggs	2,186.11		-0-	-0-	-0-	10,707.11
1	Tenkiller	8,044.00	4,800.00	-0-	-0-	-0-	12,844.00
Choctaw	Good l and	-0-	1,498.69	-0-	-0-	-0-	1,498.69
Cleveland	Little Axe	7,055.00	5,260.00	-0-	-0-	$1,000.00 \underline{2}/$	13,315.00
g Coal	Coalgate	4,224.00		-0-	-0-	-0-	5,881.00
_	Tupe Io	7,715.00	2,367.00	 -	-0-	-0-	10,082.00
	Olney	3,885.00	-0-	-0-	-0-	300.00	4,185.00
	Cottonwood	-0-		-0-	-0-1	7,163.00 $\overline{3}/$	8,215.00
Comanche	Cache	-0-	7,890.00	257.00	-0-	322.02	9,469.02
	Indiahoma	4,778.00	4,734.00	5,510.00	1,653.00	-0-	16,675.00
	Elgin	966.70	7,569.00	-0-	4,408.00	$1,500.00 \frac{2}{}$	14,443.70
	Medicine Park	-0-		-0-	-0-	-0-	1,710.00
	Stoney Point	-0-	2,630.00	-0-	-0-	-0-	2,630.00
	Faxon	-0- -0-	1,184.00	-0-	-0 -	-0-	1,184.00
Cotton	Walters	-0-	-0-	-0-	-0-	$1,000.00 \frac{2}{}$	1,000.00
Custer	Custer	-0-		-0-	-0-	27.50 6/	1,605.50
	Hammon	4,617.00	7,200.00	-0-	4,000.00	3,000.00 7/	18,817.00
De laware	Jay	10,600.00	10,460.00	-0-	8,586.00	-0-	29,646.00
	Kansas	2,490.00	5,680.00	-0-	2,204.00	$29.00 \frac{3}{}$	10,403.00
	Colcord	-0-	5,257.10	-0-	-0-	-0-	5,257.10
	Oaks Mission	4,586.00	5,260.00	6,943.00	5,510.00		23, 199.00
	Leach	3,840.27	-	-0-	-0-	605.00	9,705.27
	Kenwood	6,455.00	2,367.00	6,612.00	-0-	2,335.92 2/	17,769.92

ERIC Pruil Text Provided by ERIC K - 12
ALLOCATION OF CONTRACT FUNDS FOR
SPECIAL PROGRAMS, 1971-72

		Τe	Teacher	Teacher	Remedial Reading &	Guidance &			
County	School	Si	Salary	Aide Sal.	Spec. Ed.	Ed. Counseling	Misc	۶C .	Total
Dewey	Seiling	ŝ	3,416.00	\$ 5,786.00	-0- \$	\$ -0-	ب ب	-0-	\$ 9,202.00
Hughes	Yeager		-0-	1,657.00	-0-	-0-	Ĭ	-0-	1,657.00
Ň	Wetumka	U	6,606.00	2,104.00	-()-	-0-	Ĭ	-0-	8,710.00
	Holdenville	-1	4,527.00	9,848.00	-0-	-0-	ĭ	-0-	14,375.00
Johnston	Mill Creek		-0-	2,367.00	5,510.00	-0-	ĭ	-0-	7,877.00
	Mi lburn		-0-	-0-	3,500.00	-0-	Ÿ	-0-	3,500.00
	Fillmore		-0-	2,500.00	5,250.00	-0-	ĭ	-0-	7,750.00
<b>6</b> 4	Wapanucka		-0-	1,052.00	-0-	-0-	ĭ	-0-	1,052.00
:5	Connerville		-0-	2,104.00	3,306.00	-0-	ĭ	-0-	5,410.00
	Bromide		-0-	2,250.00	-0-	-0-	ĭ	-0-	2,250.00
Kay	Ponca City		-0-	19,883.00	-0-	-0-	1,8		21,748.00
_	Tonakwa		-0-	1,151.00	-0-	-0-	Δ.	$525.00 \overline{2}/$	1,676.00
– Kingfisher	Kingfisher		-0-	5,260.00	-0-	-0-	Ÿ		5,260.00
6 Kiowa	<b>Hobart</b>		-0-	15,780.00	-0-	-0-	Ŷ	-0-	15,780.00
LeFlore	Talihina		408.00	9,994.00	5,251.44	5,510.00	2,5		23,999.44
Mayes	Salina	-	1,253.00	5,682.00	1,432.00	3,857.00	• •	342.00 2/	:2,566.00
•	Locust Grove		7,714.00	2,367.00	-0-	7,843.00	Ĩ	-0-	17,924.00
	Wickliffe		-0-	2,367.00	-()-	-0-	ĭ	-0-	2,367.00
McCurtain	l dabe l		-0-	6,312.00	-0-	-0-	.,		6,612.00
	Lukfata		-0-	3,156.00	-()-	-0-	-1	$1,500.00 \frac{2}{}$	4,656.00
	Smithvillc		-0-	3,156.00	10,166.00	-0-	5		16,072.00
•	Glover		-0-	3,150.00	-0-	-0-	ĭ	-0-	3,156.00
	Denison		-0-	3,156.00	3,389.00	-0-	Ĭ	-0-	6,545.00
	Wright City	- ,	1,252.00	9,123.86	-0-	-0-	C1		13,125.86
	Battiest		-0-	12,624.00	-()-	3,579.31	2.6	$2,670.00 \frac{2}{2}$	18,873.31
	Holly Creek		-0-	3,156.00	-0-	-0-	ĭ	-0-	3.156.00
	Broken Bow		-0-	9,468.00	-0-	-()-	~	800.00 <u>2</u> /	10,268.00

K - 12

# ALLOCATION OF CONTRACT FUNDS FOR SPECIAL PROGRAMS, 1971-72

			Теасыег	Teacher	Remedial Reading &	Guidance &			
	County	School	Salary	Aide Sala.	- 71	Counseling	Misc.	Total	
	McIntosh	Eufaula \$	-0-	\$ 2,777.00	\$ -0- \$	8,155.00	\$ 7,805.50 3/ \$	18,737.50	
		Ryal		ŝ	6,612.00		- <mark>-</mark> -	12,293.00	
		Checotah	2,573.00	1	-0-	-0-	-0-	3,631.00	
		Hanna	-0-	1,891.50	-0-	-0-	-0-	1,891.50	
	Noble	Red Rock	-0-	2,104.00	-0-	-0-	500.00 2/	2,604.00	
	Okfuskee	Mason	1,741.00	2,841.00	-0-	-0-	$1,000.00 \overline{2}/$	5,582.00	
		Castle	3,036.00	4,734.00	-0-	-0-		8,945.00	
		Bearden	3,424.05	2,052.00	-0-	-0-	$612.15 \frac{2}{2}$	6,088.20	
		Weleetka	-0-	12,990.00	-0-	-0-	•	15,357.00	
		Graham	1,983.00	8,787.00	4,023.00	4,023.00	600.00 2/	19,416.00	
•	Okmulgee	Morris	-0-	2,893.00	-0-	-0-	-0-	2,893.00	
2(		Preston	3,431.00	5,260.00	3,584.00	-0-	-0-	12,275.00	
غر ف		Wilson	-0-	-	-0-	-0-	-0-	2,630.00	
-		Dewar	1,450.00		-0-	-0-	675.75 2/	8,772.75	
-	Osage	Indian Camp <sup>.</sup>	-0-	5,260.00	3,000.00	-0-	-0-	8,260.00	
20		Pawnee	-0-	•	-0-	-0-		13,304.31	
-	Pittsburg	Hartshorne	7,714.00	-0-	-0-	8,816.00	$8,575.00 \overline{3}/$	25,105.00	
	Pontotoc	Byng	5,500.00	5,260.00	2,300.00	4,795.00	5,974.55 $3/$	23,829.55	
		McLish	101	3,893.00	7,153.00	1,324.00	$1,000.00 \overline{2}/$	13,370.00	
		Latta	101	7,101.00	-0-	-0-	-0-	7,101.00	
		Ahloso	-0-	2,367.00	2,000.00	-0-	-0-	4,367.00	
		Stonewall	-0-	-0-	-0-	3,085.00	-0-	3,085.00	
	Pottawatomie	Shawnee-Acme	4,796.52	479.28	3,829.84	-0-	-0-	9,105.64	
	Pushmataha	Antlers	-0-	4,629.00	6,832.00	-0-	$3,156.00 \underline{8}/$	14,617.00	
	Seminole	Wewoka	-0-	12,218.40	6,612.00	-0-	-0- ,	18,830.40	
		Bowlegs	6,612.00	-0-	-0-	3,600.00	-0-	10,212.00	
		Konawa	5,000.00	5,582.00	-0-	-0-	-0-	10,582.00	
		Pleasant Grove	5,510.00	7,101.00	3.967.00	-0-	-0-	16,578.00	
		Varnum	-0-	3,682.00	-0-	-0-	-0-	3,682.00	
		Sasakwa	10,610.00	4,734.34	1,433.00	4,408.00	908.00 2/	22,093.34	
		Wolf	-0-	2,633.00	-0-	-0-	-0-	2,683.00	
		Strother	-0-	11,104.15	-0-	-0-	-0-	11,104.15	
	(Continued)	d)							

ALLOCATION OF CONTRACT FUNDS FOR SPECIAL PROGRAMS, 1971-72 K - 12

Guidance & & . Counseling Misc. Total	$\begin{array}{cccccccccccccccccccccccccccccccccccc$	-00- 8,608.00 -00- 10,483.63 -00- 7,053.00 141,745.31 \$155,009.09 \$1,385,171.11 Schools <u>129</u> ; 2 County Projects	52,514.15 College, 141 participants 43,552.28 16,884.70 operations and 14 Indian Education 136,254.19	6,713.66 6,713.66 3,106.77 4,934.93 \$ 291,636.37
Remedial Reading & Spec. Ed.	\$ \$ \$ \$ \$ \$ \$ \$ \$ \$ \$ \$ \$ \$ \$ \$ \$ \$ \$	F 138	College, 141   operations and	-
Teacher Aide Sal.	\$ 7,011.85 1,841.00 1,052.00 2,840.00 9,407.35	7,344.56 6,933.63 -0- \$ 655,725.02 \$r Aides 273	Teachers ern State ooks of field	ensation
Teacher Salary	\$ 6,774.00 -0- 1,102.00 -0- -0-	1,264.00 7,3 3,550.00 6,9 -0- \ <u>\$289,751.41 \$ 655,7</u> Number of Teacher Aides	, 6 Colleges, shop at Southe ion & Referend strator in ch <sup>3</sup> 12 months	ployment Compe
School	(cont.) Butner Justice Vamoosa Co. Coop. Pro- gram Sallisaw Vian	e City nte ty OCATION 82	at Pi at Fi	Annuities Social Security Expense Travel State Insurance Plan & Unemployment Compensation Matching Retirement Fund
County	Seminole (cont.) But Jus Vam Sequoyah Co. Sal	Tulsa Liber Tulsa Liber TOTAL SCHOOLS' ALL	N In-Service I Two Weeks "Indians o Salaries -	Annuities Social Sec Travel State Insu Matching F

•

CODE:

 $\frac{1}{2}$  Coop. Program  $\frac{1}{2}$  Supplies and/or Transportation  $\frac{1}{2}$  Nurse  $\frac{1}{2}$  Remedial Math Lab.  $\frac{1}{2}$  Attendance Officer

TOTAL

4,934.93 291,836.37

\$1,677,007.48

. . . . . .

Full Text Provided by ERIC

ALLOCATION OF CONTRACT FUNDS FOR SUMMER PROGRAMS, 1971-72

Total	6,175.00 4,544.00 3,985.00	10,057.00	1,102.00	4,381.00 1.867.00	6,402.00 4.556.00	5,861.00	3,214.00	8,353.00 3,085.00	6,278.00	2,367.00 3,893.00	4,735.00	804.00	10,630.00 2,604.00 4,304.00	1,517.00 8,059.00
Misc.	\$ 438.00 \$ -0- -0-	-0-	-0-	400.00	120.00 421_00	-0-	600.00	250.00 60.00	-0-	-0- 200.00	-0-	-0-		275.00 2,000.00
Food Services	1,380.00 \$ -0- 360.00	1,422.00	-0-	-0- 400 00	-0-	-0-	-0-	1,300.00 778.00	600.00	-0- 728.00	-0-	-0-	-0- -0- 1,000.00	-0- 850.00
Equip. & Supplies	288.00 \$ 672.00 350.00	-0-	-0-	-0-	200.00		-0-	-0- 300.00	500.00	-0-	-0-	-0-	-0- -0- 500.00	-0- 2,000.00
Transp.	525.00 \$ 400.00 475.00	-0-	-0-	575.00	50.00	800.00 -0-	210.00	950.00 900.00	600.00	-0- 150.00	1,250.00	100.00	-0- 400.00 700.00	400.00 600.00
Teacher Aide Salary	789.00 \$ _0- 1,000.00	2,188.00	-0-	210.00	316.00	631.00 1.894.00	421.00	894.00 -0-	1,052.00	631.00 1,052.00	1,105.00	263.00	3,966.00 -0- 842.00	842.00 1,262.00
Teacher Salary	2,755.00 \$ 3,472.00 1,800.00	6,447.00	1,102.00	3,196.00	<b>551.</b> 00 4,770.00	2,204.00 3 067.00	1,983.00	4,959.00 1,047.00	3,526.00	1,736.00 1,763.00	2,380.00	441.00	6,664.00 2,204.00 1,322.00	-0- 1,347.00
County & School	Adair County Peavine Maryetta Zion	Blaine County Canton	Bryan County Silo	Caddo County Apache	Lookeba-Sickles Anadarko	Binger	carney re Boone	Cherokee County Lost City Tenkiller	Cleveland County Little Axe	Coal County Coalgate Cottonwcod	Comanche County Indiahoma	Custer County Custer City	Delaware County Jay Colcord Oaks Mission	Hughes County Wetumka Holdenville
Dist. No.	19 22 28	I-105	I-1	Q−1	. I-12 . I-13		26 <sup>1-11</sup>	22 - 22 -	70	- 1-1 4	I-2	ہ۔۔۔ ۲۵ ۱۹۰۹	I-1 I-4 I-5	I - 5 I - 35

Exhibit "D-3" (Continued)

C

ALLOCATION OF CONTRACT FUNDS FOR SUMMER PROGRAMS, 1971-72

	88	00	00	000	000	888	00	88	88	8	00
Total	2,083.00 3,328.00	1,750.00	7,720.00	2,000.00 3,893.00	665.00 1,963.00	2,070.00 1,192.00 1,638.00	2,076.00	2,188.00 1,777.00	6,342.00 1,294.00	6,361.00	2,984.00
Misc.	\$ \$	1,750.00	3, 650.00	-0-	 	75.00 -0- -0-	150.00	-0-	- 0 	1,450.00	800.00
Food Services	- 0 	-0-	-0-	-0- 440.00	  	-0- 840.00 -0-	60.00	250.00 250.00	 	-0-	-0-
Equip. & Supplies	150.00 \$ 604.00	-0-	650.00	267.00 -0-	50.00 200.00	200.00 -0- 200.00	180.00	-0- 200.00	-0- 75.00	1,000.00	-0-
Transp.	300.00 \$ 500.00	-0-	1,000.00	260.00 600.00	300.00 -0-	240.00 -0- 390.00	100.00	-0- 250.00		750.00	200.00
Teacher Aide Salary	421.00 \$ 631.00	-0-	316.00	673.00 1,641.00	315.00 -0-	673.00 352.00 442.00	263.00	395.00 526.00	1,052.00 337.00	736.00	01
Teacher Salary	1,212.00 \$ 1,433.00	-0-	2,104.00	800.00 1,212.00	-0- 1,763.00	882.00 -0- 606.00	1,323.00	1,543.00 551.00	5,290.00 882.00	2,425.00	1,984.00
County & School	Johnston County Milburn Fillmore	Kay County Ponca City	LeFlore County Talihina	Mayes County Salina Spavinaw	McČurtain County Lukfata Wright City	McIntosh County Ryal Checotah Hanna	Noble County Red Rock	Okfuskee County Castle Bearden	Pontotoc County Byng Latta	Pottawattomie County Shawnee-Acme	Pushmataha County Antlers
Dist. Nc.	I-29 34	I-71	I-52	I-16 21	65 - 1-39	61-1 - 23 -		19		 1 - 93	I-13
					700			-	2		

Exhibit "D-3" (Continued)

ERIC.

.

ALLOCATION OF CONTRACT FUNDS FOR SUMMER PROGRAMS, 1971-72

Dist. No.	County & School	Teacher Salaru	Teacher Aide Salaru	() and r	Equip. & Cuppling	Food		ſ	
	Seminole County	(	(	• 1	Cathree	001-1-00	MISC.	`   .	0141
I-2	Wewoka	\$ 00.00 \$	\$ 631.00 \$	150.00	\$ -0-	\$ 90.00	\$ 80.	80.00 \$ ]	1.943.00
I -4	Konawa	1,273.00		-0-	-0-	-0-			2.007.00
బ	Vamoosa	2,204.00	526.00	300.00	-0-	-0-	-0-		3.030.00
I-10	Sasakwa	2,314.00	684.00	40.00	995.00	155.00	00.00		4.278.00
13	\Volf	2,370.00	842.00	-0-	400.00	-0-	250.00		3,802,00
54	Justice	2,700.00	789.00	240.00	400.00	-0-	-0-		4.129.00
	Sequoyah County								•
35	Marble City	2,645.00	1,010.00	450.00	-0-	1.320.00	-0-	U)	5.425.00
50	Belfonte	2,645.00	1,515.00	350.00	500.00	1,200.00	-0-	J	6,210.00
	Total	\$100,789.00 \$ 36,124	\$ 36,124.00 \$1	5,805.00	\$ <b>11,181.0</b> 0	1.00 \$15,805.00 \$11,181.00 \$ 13,923.00 \$13,219.00 \$191,041.00	\$13,219.0	101\$ OC	,041.00
	49 SCNOOLS								

- 24 -

.

# INDIAN STUDENTS' A. C. T. FEES BY SCHOOL DISTRICT 1971-72

Dist.		No. of	Amount
No.	County and School	Pupils	Paid
	Adair County		
I-25	Stilwell	2	\$ 12.00
<b>I-30</b>	Cave Springs	10	60,00
	Caddo County	· .	
I-13	Anadarko	19	114.00
I-68	Broxton	2	12.00
	Cherokee County		
I-35	Tahlequah	22	132.00
	Comanche County		
I-1	Cache	10	60.00
I-132	Chattanooga	2	12.00
	Cotton County		
I-1	Walters	2	12.00
	Custer County		
I-1	Custer City	1	6.00
I-99	Clinton	1	6.00
	Delaware County		
I-3	Kansas	5	30.00
	Hughes County		
I-5	Wetumka	7	42.00
	Johnston County		
I-2	Mill Creek	4	24.00
	Kiowa Cou <b>n</b> ty		
I-39	Mountain View	3 1/2	21.00
	LeFlore County		•
I-52	Talihina	7	42.00
	McCurtain County		
I-5	Idabel	3	18.00
I-6	Haworth	1	6.00
I-13	Eagletown	1	6.00
I-14	Smithville	7	42.00
I-39	Wright City	5	30.00
I-71	Battiest	7	42.00
I-74	Broken Bow	8	48.00
	McIntosh County		
I-1	Eufaula	3	18.00
I-19	Checotah	4	24.00
	Okfuskee County		
I-31	Weleetka	8	48.00
_	Okmulgee County		
I-5	Preston	5	30.00
	· Pontotoc County	_	-
<b>I-16</b>	Byng	5	30.00
		-	



31

# Exhibit "D-4" Continued

.

ERI

Dist.		No. of	Amount
No.	County and School	Pupils	Paid
	Seminole County		\$
<b>I-</b> 3	Bowlegs	5	30.00
I-4	Konawa	5	30.00
I-5	Pleasant Grove	7	42.00
I-7	Varnum	2	12.00
I-14	Strother	5	30.00
I-15	Butner	7	42.00
	Sequoyah County		
I-1	Sallisaw	5	30.00
I-2	Vian	10	60.00
	Tillman County		
I-158	Frederick	3	18.00
	TOTAL	203 1/2	\$ 1,221.00

•

# INDIAN STUDENTS' A. C. T. FEES BY SCHOOL DISTRICT 1971-72



-26-

32

# Exhibit "E"

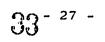
•

.

1	2	3	4	5
	Number	Number	Number Of	Total Amount
	Of	Of	Lunches	Of
County	Schools	Pupils	Served	Reimbursement
Adair	1	22	3,763	\$ 188.00
Atoka	1	29	4,767	238.00
Bryan	1	56	9,094	455.00
Carter	` <b>1</b>	66	7,879	394.00
Cherok <b>ee</b>	3	49	7,406	370.00
Choctaw	2	123	19,159	<b>958.</b> 00
Coal	1	74	11,526	576.00
Delawar <b>e</b>	3	168	24,818	1,242.00
Hugh <b>e</b> s	1	34	4,590	230.00
Johnston	1	22	3,570	179.00
Marshall	1	17	2,732	137.00
Mayes	2	47	7,504	376.00
McCurtain	3	179	29,068	1,453.00
Payn <b>e</b>	1	19	2,901	145.00
Pontotoc	2	59	9,332	467.00
Pushmataha	2	61	9,096	455.00
Sequoyah	<u> </u>	21	3,308	165.00
TOTAL	27	1,046	160,513	\$ 8,028.00

# SCHOOL LUNCH REIMBURSEMENT FOR 1971-72 FROM SPECIAL SERVICES FUND TO SCHOOLS ALLOCATED BASIC SUPPORT

.



. .

Number Of         Number Of         Number Of         Number Lunches         Total Amount Of           County         Schools         Pupils         Served         Reimbursemet           Adair         12         1,440         230,316         \$ 11,516.00           Atoka         6         140         17,887         895.00           Blaine         4         288         42,176         2,108.00           Caddo         9         739         105,647         5,283.00           Canadian         2         31         4,577         229.00           Cherokee         9         873         139,373         6,969.00           Cherokee         9         873         139,373         6,969.00           Cherokee         9         873         139,373         6,969.00           Cotataw         3         48         8,122         406.00           Cotataw         3         72         11,780         589.00           Cotataw         3         74         52,802         2,641.00           Cater         7         209         28,214         1,411.00           Cater         7         209         28,214         1,413.00	1	2	3	4	5
Of         Of         Lunches         Of           County         Schools         Pupils         Served         Rcimbursemet           Adair         12         1,440         230,316         \$ 11,516.00           Atoka         6         140         17,887         895.00           Blaine         4         288         42,176         2.108.00           Bryan         5         64         9,345         468.00           Canddo         9         739         105,647         5.283.00           Cardado         9         739         105,647         5.283.00           Carter         2         66         9,641         482.00           Cherokee         9         873         139,373         6,969.00           Cherokee         9         877         129.00         589.00           Coal         2         97         16,063         803.00           Coal         1         22         3,690         185.00           Craig         2         50         7,540         377.00           Caton         1         22         3,690         185.00           Cataig         2         10         88			Number	Number of	Total Amount
County         Schools         Pupils         Served         Reimbursement           Adair         12         1,440         230,316         \$ 11,516.00           Atoka         0         140         17,887         895.00           Blaine         4         288         42,176         2,108.00           Bryan         5         64         9,345         468.00           Canadian         2         31         4,577         229.00           Carter         2         66         9,641         482.00           Cherokee         9         873         139,373         6.969.00           Colater         2         97         16,063         803.00           Cotataw         3         48         8,122         406.00           Cotata         2         97         16,063         803.00           Cotata         2         97         16,063         803.00           Cater         7         22         3.600         185.00           Caton         1         22         3.690         185.00           Craig         2         50         7.540         377.00           Custer         7         12			Of	Lunches	Of
Atlair         12         1,440         230,316         \$ 11,516.00           Atoka         6         140         17,887         895.00           Blaine         4         288         42,176         2,108.00           Bryan         5         64         9,345         468.00           Caddo         9         739         105,647         5,283.00           Cantadian         2         31         4,577         229.00           Cherokee         9         873         139,373         6,969.00           Cherokee         9         873         139,373         6,969.00           Cherokee         9         873         139,373         6,969.00           Cohotaw         3         48         8,122         406.00           Cohotaw         3         72         11,780         589.00           Cotato         1         22         3,690         185.00           Creek         7         125         18,175         909.00           Caster         7         209         28,214         1,411.00           Delaware         6         882         127,419         6,370.00           Garvin         3	County		Pupils	Served	Reimbursement
Atoka       b       140       17,887       895.00         Blaine       4       288       42,176       2,108.00         Bryan       5       64       9,345       468.00         Canddo       9       739       105,647       5,283.00         Canadian       2       31       4,577       229.00         Carter       2       66       9,641       482.00         Cherokee       9       873       139,373       6,969.00         Choctaw       3       48       8,122       406.00         Coal       2       97       16,063       803.00         Coal       3       72       11,780       589.00         Coal       1       22       3,690       185.00         Cotton       1       22       3,690       185.00         Craig       2       50       7,540       377.00         Custer       7       209       28,214       1,411.00         Delaware       6       882       127,419       6,370.00         Garvin       3       33       5,086       25.00         Grady       1       18       3,077       154.00 <td></td> <td></td> <td></td> <td></td> <td></td>					
Atoka       6       140       17.887       895.00         Blaine       4       288       42.176       2.108.00         Bryan       5       64       9.345       468.00         Caddo       9       739       105.647       5.283.00         Canter       2       66       9.641       482.00         Cherokee       9       873       139.373       6.969.00         Choctaw       3       48       8,122       406.00         Cleveland       2       97       16.063       803.00         Coal       3       72       11.780       589.00         Cotton       1       22       3,690       185.00         Craig       2       50       7.540       377.00         Custer       7       209       28,214       1,411.00         Delaware       6       882       127,419       6,370.00         Garvin       3       33       5,086       255.00         Gardy       1       18       3,077       154.00         Jackson       1       19       2,517       126.00         Jackson       1       19       2,134       9,5	Adair	12	1,440	230,316	
Blaine       4       288       42,170       2,108.00         Bryan       5       64       9,345       468.00         Caddo       9       739       105,647       5,283.00         Canadian       2       31       4,577       229.00         Carter       2       66       9,641       482.00         Cherokee       9       873       139,373       6,969.00         Choctaw       3       48       8,122       406.00         Coal       3       72       11,780       589.00         Coanache       8       374       52,802       2,641.00         Cotton       1       22       3,690       185.00         Craig       2       50       7,540       377.00         Cratek       7       125       18,175       909.00         Custer       7       209       28,214       1,411.00         Delaware       6       882       127,419       6,370.00         Garvin       3       33       5,086       255.00         Garvin       3       315       48,654       2,433.00         Jackson       1       19       2,517			140	17,887	895.00
Bryan         5         64         9,345         468.00           Caddo         9         739         105,647         5,283.00           Canadian         2         31         4,577         229.00           Carter         2         66         9,641         482.00           Cherokee         9         873         139,373         6,969.00           Choctaw         3         48         8,122         406.00           Cleveland         2         97         16,063         803.00           Coanache         8         374         52,802         2,641.00           Cotton         1         22         3,690         185.00           Craig         2         50         7,540         377.00           Custer         7         209         28,214         1,411.00           Delaware         6         882         127,419         6,370.00           Garvin         3         33         5,086         255.00           Garvin         3         131         3,066         255.00           Jackson         1         19         2,517         126.00           Jackson         1         19			288	42,176	
Caddo         9         739         105,647         5,283,00           Canadian         2         31         4,577         229,00           Carter         2         66         9,641         482,00           Cherokee         9         873         139,373         6,969,00           Cherokee         9         873         139,373         6,969,00           Cherokee         9         873         139,373         6,969,00           Cleveland         2         97         16,063         803,00           Coal         3         72         11,780         589,00           Cotton         1         22         3,690         185,00           Creek         7         125         18,175         909,00           Custer         7         209         28,214         1,411,00           Delaware         6         882         127,419         6,370,00           Garvin         3         33         5,086         255,00           Garvin         3         315         48,654         2,433,00           Jackson         1         19         2,517         126,00           Jackson         1         <		5	64	9,345	
Canadian         2         31         4,577         229,00           Carter         2         66         9,641         482.00           Cherokee         9         873         139,373         6,969.00           Choctaw         3         48         8,122         406.00           Cheveland         2         97         16,663         803.00           Coal         3         72         11,780         589.00           Comanche         8         374         52,802         2,641.00           Cotton         1         22         3,690         185.00           Craig         2         50         7,540         377.00           Creek         7         125         18,175         909.00           Custer         7         209         28,214         1,411.00           Delaware         6         882         127,419         6,370.00           Garvin         3         33         5,086         255.00           Grady         1         18         3,077         154.00           Haskell         3         73         11,336         567.00           Jackson         1         19		9	739	105,647	
Carter         2         66         9,641         482.00           Cherokee         9         873         139,373         6,969.00           Choctaw         3         48         8,122         406.00           Cleveland         2         97         16,063         803.00           Coal         3         72         11,780         589.00           Comanche         8         374         52,802         2,641.00           Cotton         1         22         3,690         185.00           Craig         2         50         7,540         377.00           Custer         7         209         28,214         1,411.00           Delaware         6         882         127,419         6,370.00           Garvin         3         33         5,086         255.00           Grady         1         18         3,077         154.00           Garvin         3         33         5,086         255.00           Grady         1         18         3,077         154.00           Jackson         1         19         2,517         126.00           Jackson         1         19 <t< td=""><td></td><td>2</td><td>31</td><td>4,577</td><td></td></t<>		2	31	4,577	
Cherokee         9         873         139,373         6,969.00           Choctaw         3         48         8,122         406.00           Cleveland         2         97         16,063         803.00           Coal         3         72         11,780         589.00           Coanche         8         374         52,802         2,641.00           Catig         2         50         7,540         377.00           Creek         7         125         18,175         909.00           Custer         7         209         28,214         1,411.00           Delaware         6         882         127,419         6,370.00           Garvin         3         33         5,086         255.00           Garvin         3         33         5,086         255.00           Garvin         3         73         11,336         567.00           Haskell         3         73         11,336         567.00           Jackson         1         19         2,517         126.00           Jackson         1         19         2,517         126.00           Kingfisher         1         9		2	66	9,641	
Choctaw         3         48         8,122         406.00           Cleveland         2         97         16,063         803.00           Coal         3         72         11,780         589.00           Comanche         8         374         52,802         2,641.00           Cotton         1         22         3,690         185.00           Creig         7         125         18,175         909.00           Creek         7         125         18,175         909.00           Custer         7         209         28,214         1,411.00           Delaware         6         882         127,419         6,370.00           Garvin         3         33         5,086         255.00           Garvin         3         33         5,086         255.00           Grady         1         18         3,077         154.00           Haskell         3         73         11,336         567.00           Jackson         1         19         2,517         126.00           Jackson         1         19         2,517         126.00           Jackson         1         19 <t< td=""><td></td><td>9</td><td><b>87</b>3</td><td>139,373</td><td>· · · · · · · · · · · · · · · · · · ·</td></t<>		9	<b>87</b> 3	139,373	· · · · · · · · · · · · · · · · · · ·
Cleveland         2         97         16,063         803.00           Coal         3         72         11,780         589.00           Comanche         8         374         52,802         2,641.00           Cotton         1         22         3,690         185.00           Craig         2         50         7,540         377.00           Creek         7         125         18,175         909.00           Custer         7         209         28,214         1,411.00           Delaware         6         882         127,419         6,370.00           Dewey         1         88         11,156         558.00           Garvin         3         33         5,086         255.00           Grady         1         18         3,077         154.00           Haskell         3         73         11,336         567.00           Jackson         1         19         2,517         126.00           Jackson         1         19         2,517         126.00           Jackson         1         19         2,460         73.00           Kingfisher         1         9 <td< td=""><td></td><td>3</td><td>. 48</td><td>8,122</td><td>406.00</td></td<>		3	. 48	8,122	406.00
Coal         3         72         11,780         589.00           Comanche         8         374         52,802         2,641.00           Cotton         1         22         3,690         185.00           Craig         2         50         7,540         377.00           Creek         7         125         18,175         909.00           Custer         7         209         28,214         1,411.00           Delaware         6         882         127,419         6,370.00           Garvin         3         33         5,086         255.00           Garvin         3         33         5,086         255.00           Grady         1         18         3,077         154.00           Jackson         1         19         2,517         126.00           Jackson         1         19         2,517         126.00           Johnston         4         126         19,010         951.00           Kingfisher         1         9         1,460         73.00           Latimer         4         149         21,294         1,064.00           Love         2         11 <td< td=""><td></td><td>2</td><td>97</td><td>16,063</td><td>803.00</td></td<>		2	97	16,063	803.00
Comanche         8         374         52,802         2,641.00           Cotton         1         22         3,690         185.00           Craig         2         50         7,540         377.00           Creek         7         125         18,175         909.00           Custer         7         209         28,214         1,411.00           Delaware         6         882         127,419         6,370.00           Garvin         3         33         5,086         255.00           Grady         1         18         3,077         154.00           Haskell         3         73         11,336         567.00           Jackson         1         19         2,517         126.00           Jackson         1         19         2,517         126.00           Jackson         1         9         1,460         73.00           Jackson         1         9         1,460         73.00           Kingrisher         1         9         1,460         73.00           Latimer         4         149         21,294         1,064.00           LeFlore         5         271 <t< td=""><td></td><td></td><td>72</td><td>11,780</td><td>589.00</td></t<>			72	11,780	589.00
Cotton1223,690185.00Craig2507,540377.00Creek712518,175909.00Custer720928,2141,411.00Delaware6882127,4196,370.00Dewey18811,156558.00Garvin3335,086255.00Grady1183,077154.00Haskell37311,336567.00Haskell37311,336567.00Jackson1192,517126.00Jackson1192,517126.00Jackson191,46073.00Kingfisher191,46073.00Kiowa315119,640982.00Latimer414921,2941,064.00Love2112,049103.00Marshall28413,562678.00Mayes44062,0783,104.00McClain2213,015151.00McIntosh531547,9632,399.00Murray1152,486124.00Muskogee413920,8951,045.00Noble312915,688785.00Okfuskee636056,9232,848.00			374		2,641.00
Craig       2       50       7,540       377.00         Creek       7       125       18,175       909.00         Custer       7       209       28,214       1,411.00         Delaware       6       882       127,419       6,370.00         Dewey       1       88       11,156       558.00         Garvin       3       33       5,086       255.00         Grady       1       18       3,077       154.00         Haskell       3       73       11,336       567.00         Jackson       1       19       2,517       126.00         Jackson       1       19       2,517       126.00         Johnston       4       126       19,010       951.00         Kay       3       242       31,841       9,540.00         Kingfisher       1       9       1,460       73.00         Latimer       4       149       21,294       1,064.00         LeFlore       5       271       41,185       2,060.00         Lincoln       2       78       12,349       618.00         Love       2       11       2,049       10				-	185.00
Creek712518,175909.00Custer720928,2141,411.00Delaware6882127,4196,370.00Dewey18811,156558.00Garvin3335,086255.00Grady1183,077154.00Haskell37311,336567.00Jackson1192,517126.00Jackson1192,517126.00Johnston412619,010951.00Kay324231,8419,540.00Kingfisher191,46073.00Latimer414921,2941,064.00LeFlore527141,1852,060.00Love2112,049103.00Marshall28413,562678.00Mayes444062,0783,104.00Mayes444062,0783,104.00Murray1152,486124.00Muskogee413920,8951,045.00Murray1152,486124.00Muskogee413920,8951,045.00Noble312915,688785.00Okfuskee636056,9232,848.00Noble312915,688785.00Okfuskee636056,9232,848.00Okfuskee636056				-	377.00
Custer       7       209       28,214       1,411.00         De laware       6       882       127,419       6,370.00         Dewey       1       88       11,156       558.00         Garvin       3       33       5,086       255.00         Grady       1       18       3,077       154.00         Haskell       3       73       11,336       567.00         Hughes       5       315       48,654       2,433.00         Jackson       1       19       2,517       126.00         Johnston       4       126       19,010       951.00         Kay       3       242       31,841       9,540.00         Kiowa       3       151       19,640       982.00         Latimer       4       149       21,294       1,064.00         LeFlore       5       271       41,185       2,060.00         Lincoln       2       78       12,349       618.00         Marshall       2       84       13,562       678.00         Marshall       2       2       1       3,015       15.00         McClain       2       21       <	-				909.00
Delaware         6         882         127,419         6,370.00           Dewey         1         88         11,156         558.00           Garvin         3         33         5,086         255.00           Grady         1         18         3,077         154.00           Haskell         3         73         11,336         567.00           Hughes         5         315         48,654         2,433.00           Jackson         1         19         2,517         126.00           Johnston         4         126         19,010         951.00           Kay         3         242         31,841         9,540.00           Kingfisher         1         9         1,460         73.00           Kiowa         3         151         19,640         982.00           Latimer         4         149         21,294         1,064.00           Love         2         78         12,349         618.00           Love         2         11         2,049         103.00           Marshall         2         84         13,562         678.00           Mayes         4         440 <td< td=""><td></td><td></td><td></td><td>-</td><td>1,411.00</td></td<>				-	1,411.00
Dewey         1         88         11,156         558.00           Garvin         3         33         5,086         255.00           Grady         1         18         3,077         154.00           Haskell         3         73         11,336         567.00           Hughes         5         315         48,654         2,433.00           Jackson         1         19         2,517         126.00           Johnston         4         126         19,010         951.00           Kay         3         242         31,841         9,540.00           Kingfisher         1         9         1,460         73.00           Kiowa         3         151         19,640         982.00           Latimer         4         149         21,294         1,064.00           Love         2         11         2,049         103.00           Marshall         2         84         13,562         678.00           Mayes         4         440         62,078         3,104.00           McCurtain         9         583         92,569         4,628.00           McCurtain         9         583					6,370.00
Garvin       3       33       5,086       255.00         Grady       1       18       3,077       154.00         Haskell       3       73       11,336       567.00         Hughes       5       315       48,654       2,433.00         Jackson       1       19       2,517       126.00         Johnston       4       126       19,010       951.00         Kay       3       242       31,841       9,540.00         Kingfisher       1       9       1,460       73.00         Kiowa       3       151       19,640       982.00         Latimer       4       149       21,294       1,064.00         LeFlore       5       271       41,185       2,060.00         Lincoln       2       78       12,349       618.00         Love       2       11       2,049       103.00         Marshall       2       84       13,562       678.00         Mayes       4       440       62,078       3,104.00         MocClain       2       21       3,015       151.00         McClain       5       315       47,963 <t< td=""><td></td><td></td><td></td><td>-</td><td>558.00</td></t<>				-	558.00
Grady1183,077154.00Haskell37311,336567.00Hughes531548,6542,433.00Jackson1192,517126.00Johnston412619,010951.00Kay324231,8419,540.00Kingfisher191,46073.00Kiowa315119,640982.00Latimer414921,2941,064.00LeFlore527141,1852,060.00Lincoln27812,349618.00Love2112,049103.00Marshall28413,562678.00McClain2213,015151.00McCurtain958392,5694,628.00Murray1152,486124.00Muskogee413920,8951,045.00Noble312915,688785.00Okfuskee636056,9232,848.00	-			-	255.00
Haskell       3       73       11,336       567.00         Hughes       5       315       48,654       2,433.00         Jackson       1       19       2,517       126.00         Johnston       4       126       19,010       951.00         Kay       3       242       31,841       9,540.00         Kingfisher       1       9       1,460       73.00         Kiowa       3       151       19,640       982.00         Latimer       4       149       21,294       1,064.00         LeFlore       5       271       41,185       2,060.00         Lincoln       2       78       12,349       618.00         Love       2       11       2,049       103.00         Marshall       2       84       13,562       678.00         McClain       2       21       3,015       151.00         McCurtain       9       583       92,569       4,628.00         Muskogee       4       139       20,895       1,045.00         Noble       3       129       15,688       785.00         Noble       3       129       15,688					154.00
Hughes531548,6542,433.00Jackson1192,517126.00Johnston412619,010951.00Kay324231,8419,540.00Kingfisher191,46073.00Kiowa315119,640982.00Latimer414921,2941,064.00LeFlore527141,1852,060.00Love2112,049103.00Marshall28413,562678.00McClain2213,015151.00McCurtain958392,5694,628.00Murray1152,486124.00Muskogee413920,8951,045.00Noble312915,688785.00Okfuskee636056,9232,848.00					
HighesJ1192,517126.00Jackson1192,517126.00Johnston412619,010951.00Kay324231,8419,540.00Kingfisher191,46073.00Kiowa315119,640982.00Latimer414921,2941,064.00LeFlore527141,1852,060.00Lincoln27812,349618.00Love2112,049103.00Marshall28413,562678.00Mayes444062,0783,104.00McClain2213,015151.00McCurtain958392,5694,628.00Murray1152,486124.00Muskogee413920,8951,045.00Noble312915,688785.00Okfuskee636056,9232,848.00				-	
Johnston       4       126       19,010       951.00         Kay       3       242       31,841       9,540.00         Kingfisher       1       9       1,460       73.00         Kiowa       3       151       19,640       982.00         Latimer       4       149       21,294       1,064.00         LeFlore       5       271       41,185       2,060.00         Lincoln       2       78       12,349       618.00         Love       2       11       2,049       103.00         Marshall       2       84       13,562       678.00         Mayes       4       440       62,078       3,104.00         McClain       2       21       3,015       151.00         McCurtain       9       583       92,569       4,628.00         Murray       1       15       2,486       124.00         Muskogee       4       139       20,895       1,045.00         Noble       3       129       15,688       785.00         Okfuskee       6       360       56,923       2,848.00					· · · ·
Kay324231,8419,540.00Kingfisher191,46073.00Kiowa315119,640982.00Latimer414921,2941,064.00LeFlore527141,1852,060.00Lincoln27812,349618.00Love2112,049103.00Marshall28413,562678.00Mayes444062,0783,104.00McClain2213,015151.00McCurtain958392,5694,628.00Murray1152,486124.00Muskogee413920,8951,045.00Noble312915,688785.00Okfuskee636056,9232,848.00					
Kingfisher191,46073.00Kiowa315119,640982.00Latimer414921,2941,064.00LeFlore527141,1852,060.00Lincoln27812,349618.00Love2112,049103.00Marshall28413,562678.00Mayes444062,0783,104.00McClain2213,015151.00McCurtain958392,5694,628.00Murray1152,486124.00Muskogee413920,8951,045.00Noble312915,688785.00Okfuskee636056,9232,848.00				-	
Kingrisher315119,640982.00Latimer414921,2941,064.00LeFlore527141,1852,060.00Lincoln27812,349618.00Love2112,049103.00Marshall28413,562678.00Mayes444062,0783,104.00McClain2213,015151.00McCurtain958392,5694,628.00Murray1152,486124.00Muskogee413920,8951,045.00Noble312915,688785.00Okfuskee636056,9232,848.00					
Kitowa214921,2941,064.00Latimer414921,2941,064.00LeFlore527141,1852,060.00Lincoln27812,349618.00Love2112,049103.00Marshall28413,562678.00Mayes444062,0783,104.00McClain2213,015151.00McCurtain958392,5694,628.00Murray1152,486124.00Muskogee413920,8951,045.00Noble312915,688785.00Okfuskee636056,9232,848.00					
Latiner527141,1852,060.00Lincoln27812,349618.00Love2112,049103.00Marshall28413,562678.00Mayes444062,0783,104.00McClain2213,015151.00McCurtain958392,5694,628.00McIntosh531547,9632,399.00Murray1152,486124.00Muskogee413920,8951,045.00Noble312915,688785.00Okfuskee636056,9232,848.00				-	
Lincoln27812,349618.00Love2112,049103.00Marshall28413,562678.00Mayes444062,0783,104.00McClain2213,015151.00McCurtain958392,5694,628.00McIntosh531547,9632,399.00Murray1152,486124.00Muskogee413920,8951,045.00Noble312915,688785.00Okfuskee636056,9232,848.00				-	-
Marshall28413,562678.00Mayes444062,0783,104.00McClain2213,015151.00McCurtain958392,5694,628.00McIntosh531547,9632,399.00Murray1152,486124.00Muskogee413920,8951,045.00Noble312915,688785.00Okfuskee636056,9232,848.00		2			
Marshall28413,562678.00Mayes444062,0783,104.00McClain2213,015151.00McCurtain958392,5694,628.00McIntosh531547,9632,399.00Murray1152,486124.00Muskogee413920,8951,045.00Noble312915,688785.00Okfuskee636056,9232,848.00		2		-	
Mayes444062,0783,104.00McClain2213,015151.00McCurtain958392,5694,628.00McIntosh531547,9632,399.00Murray1152,486124.00Muskogee413920,8951,045.00Noble312915,688785.00Okfuskee636056,9232,848.00					
McClain2213,015151.00McCurtain958392,5694,628.00McIntosh531547,9632,399.00Murray1152,486124.00Muskogee413920,8951,045.00Noble312915,688785.00Okfuskee636056,9232,848.00					
McCurtain958392,5694,628.00McIntosh531547,9632,399.00Murray1152,486124.00Muskogee413920,8951,045.00Noble312915,688785.00Okfuskee636056,9232,848.00				-	
McCurtain531547,9632,399.00McIntosh53152,486124.00Murray1152,486124.00Muskogee413920,8951,045.00Noble312915,688785.00Okfuskee636056,9232,848.00					
Murray1152,486124.0Muskogee413920,8951,045.0Noble312915,688785.0Okfuskee636056,9232,848.0					
Multiky11212Muskogee413920,8951,045.0Noble312915,688785.0Okfuskee036056,9232,848.0					
Noble312915,688785.0Okfuskee636056,9232,848.0					
Okfuskee         ú         360         56,923         2,848.0	-			-	
				-	
				-	<i>2</i> ,848.00 723.00
	-				1,730.00
	÷				356.00
Ottawa 1 63 10,130 507.0	Ottawa	1	63	10,130	507.00

# SPECIAL SERVICE REIMBURSEMENT FOR LUNCHES 1971-72

28 -34

# Exhibit "F" (Continued)

1	2	3	4	5
	Number	Number	Number Of	Total Amount
	Of	Of	Lunches	Oſ
County	Schools	Pupils	Served	Reimbursement
Pawnee	1	169	24,232	\$ 1,212.00
Payne	· 1	5	599	30.00
Pittsburg	4	77	12,232	612.00
Pontotoc	6	328	47,410	2,370.00
Pottawatomie	9	267	39,827	1,991.00
Pushmataha	2	96	15,228	762.00
Rogers	3	83	13,213	661.00
Seminole	13	729	111,511	5,577.00
Sequoyah	6	533	85,842	4,292.00
Tulsa	3	65	10,386	519.00
Wagoner	1	42	6,232	312.00
Washita	1	8	867	43.00
TOTAL	224	12,033	1,812,492	\$ 98,584.00

# SPECIAL SERVICE REIMBURSEMENT FOR LUNCHES 1971-72

- <sup>29</sup> -35

# Exhibit "G"

### TOTAL EXPENDITURES

# According to Area Offices

### 1971-72

			<u>Anadark</u> o		Musk <b>o</b> gee
1.	Basic Support	\$	272.00	\$	28,261.00
2.	Special Service Lunches		29,640.00		76,972.00
3.	Other Special Services B <b>o</b> arding Sch <b>oo</b> ls		1,168.11		6,447.29
4.	Special Pr <b>o</b> grams, K-12		332,241.65	1	,052,929.46
5.	Summer Pr <b>o</b> grams		58,342.00		132,699.00
6.	A.C.T. Fees	_	261.00	_	960.00
	Totals	\$	422,445.76	\$ <u>1</u>	,29 <u>8,268.75</u>

6 Coordinators employed on the west side

8 Coordinators employed on the east side

- 30 -36

### I V

# APPENDIX

### Contents

P.	aq	e
----	----	---

Indian Pupil School Contract	. 32
Modification No. 1	. 36
Modification No. 2	. 37
Oklahoma State Plan	. 38
Enrollment and Attendance Table for 1972-73	. 44
JOM Enrollment-Age-Grade-Dropout-Graduate Table IE-5-A	. 46
Tribal Table for $1971-72$	. 47

Included: Map of Tribal Areas Senior Questionnaire, Form IE-35

37 - 31 -

FRI

### INDIAN EDUCATION PROGRAM

### PUBLIC SCHOOL CONTRACT

1. Definitions.

(a) The term "Contracting Officer" as used in this contract refers to the official of the Bureau of Indian Affairs, who executes this contract on behalf of the United States of America or any persons authorized to act for him in his official capacity or his successor.

(b) The term authorized representitives", as used in this contract, means those persons designated by the Contracting Officer to perform certain specified functions and duties required or permitted by the terms of the general and specific provisions of the contract. These representatives must be employees of the Anadarko and Muskogee Areas, with respect to administration of the contract within their respective areas. The Anadarko and Muskogee Area Directors, as representatives of the Commissioner of Indian Affairs, are specifically authorized to oversee the administration of this contract, within their respective areas, but to conform with government regulations, they are hereinafter referred to as authorized representatives.

(c) l. "Indian Student" as used in this contract, and "Indian Pupil" as used in the State Plan means a child of one-fourth or more degree of Indian blood.

2. The term "eligible Indian student" as used in the contract, and "eligible Indian pupil" as used in the State Plan, in reference to special services shall mean those children who possess one-fourth or more degree of Indian blood and attend a school in which 10% or more of their total enrollment in Indian. Schools with less than 10% Indian enrollment may qualify for J.O.M. funds by showing an exceptional need in a specific given area. 3. The term "eligible Indian student" as used in the contract, and "eligible Indian pupil" as used in the State Plan, in reference to General Support, shall mean those children who possess one-fourth or more degree of Indian blood and whose parents or guardians reside outside the corporate limits of towns having a population of 500 or more.

(d) "State" means the State contracting for the education of Indian children.

(d) The term "School District" is the local unit of school administration as defined by the laws of the State in which it is located.

2. Indian Education Program.

The Contractor agrees:

(a) To provide education for all Indian children, residing in the State of Oklahoma under the same terms and conditions as for all other citizens of the State.

(b) To secure regular attendance of Indian children in public schools in accordance with the laws of the State and regulations promulgated by the Secretary of the Interior.

(c) To allot to schools enrolling eligible Indian children all funds and aids to which public schools of the State are legally entitled.

(d) To determine and justify the total amount of the contract and the amount allotted to each school district in keeping with the State Plan formulated by representatives of the State and Bureau of Indian Affairs and approved by the Commissioner of Indian Affairs.

(e) To submit to the Contracting Officer and operational budget to be made a part of this contract and to provide other estimates and reports as may be required by the Contracting Officer or his authorized representatives.

39 - 33 -

(f) To allot funds provided under this contract only to school districts that (1) have eligible Indian children attending schools, (2) Maintain standards of educational service equivalent to those required by the State, and (3) levy school taxes at a rate not less than the average for all similar type school districts in the State, (4) or assistance otherwise justified under the approved State plan or agreements with local school districts.

(g) To provide the following cost of services for Johnson-O'Malley Indian Education Program in Oklahoma: (1)Rent, (2) Utilities, (3) Postage, and (4) State Personnel Fees.

(h) To comply with all provisions of the approved Oklahoma State Plan as currently amended which is made a part of this contract. Where there is a conflict between the Oklahoma State Plan and this contract, the provisions of the contract shall prevail.

(i) To maintain records indicating and proving the degree of Indian blood of Indian students. Final decision as to the degree of Indian blood shall be the responsibility of the Contracting Officer or his authorized representatives.

### 3. Payments

(a) For carrying out the program agreed upon, payment will be made to Contractor in the amount of Two Million Dollars (\$2,000,000.00): payments to be made quarterly upon receipt and verification of invoices submitted by the Contractor, such invoices to be based on actual expenditures, claims or specific budget allocations approved by the Contractor and Contracting Officer.

### 4. <u>Contract Term - Termination - Renewal - Modification</u>

(a) This contract shall be for the period beginning July 1, 1971, and ending June 30, 1972, subject to termination at any time upon sixty (60) days' written notice given by either party to the other. Unless so terminated, the contract

40-34-

may be renewed annually by the Contracting Officer for successive one year terms commencing July 1 of each year upon submission and acceptance of an approved budget developed in accordance with the State Plan, subject to the availability of appropriations and subject to termination during any such period as provided above. This contract may be modified in writing by mutual consent of both parties.

### 5. Access to Facilities

(a) The Contracting Officer or his authorized representatives shall have access to the schools in which Indian children are enrolled, at any time for observation, consultation, and evaluation.

### 6. Inspection of Programs

(a) The Contractor shall make available to the Contracting Officer or his authorized representatives such records and reports as may be necessary to enable them to conduct inspections of the school program in the schools receiving funds under this contract.

### 7. Approval

(a) The Contractor shall consult with the Contracting Officer and his authorized representatives before appointing or terminating, the services of any employee in the Division of Indian Education, State Department of Education, or any coordinators or other employees when funds provided under this contract are used to pay all or any part of their salary and expenses.

### 8. Visiting Coordinators

(a) Visiting Coordinators employed under this contract must be available to transport Indian students to clinics, doctors, dentists, childrens' court, etc., and to and from home as may be necessary. When such transportation is provided, the coordinators must carry liability insurance in the amount of \$100,000 - \$300,000.

- 35 -

### MODIFICATION OF NEGOTIATED CONTRACT

### BETWEEN

### THE UNITED STATES OF AMERICA BUREAU OF INDIAN AFFAIRS AND STATE OF OKLAHOMA DEPARTMENT OF EDUCATION OKLAHOMA CITY, OKLAHOMA

MODIFICATION NO. 1

DATE: NOVEMBER 10, 1971

Contract No. GOOC14201887, dated July 1, 1971, between the above parties is hereby mutually modified as described below, as provided, under Article IV of the contract.

Form 5-1251, Negotiated Contract

Change contract amount from \$2,000,000.00 to \$1,900,000.00.

REVISED OPERATIONAL BUDGET FOR 1971-72

Delete the two pages on Revised Operational Budget for 1971-72 and substitute the attached revised pages, Revised Operational Budget for 1971-72.

This modification is not intended to change, alter, modify or abrogate the original contract in any manner other than as set out herein.

THE UNITED STATES OF AMERICA

CONTRACTOR

STATE OF OKLAHOMA DEPARTMENT OF EDUCATION
E. H. McDonald/s
( Signature)
Deputy State Superintendent
(Title)

### MODIFICATION OF NEGOTIATED CONTRACT

### BETWEEN

### THE UNITED STATES OF AMERICA BUREAU OF INDIAN AFFAIRS AND STATE OF OKLAHOMA DEPARTMENT OF EDUCATION OKLAHOMA CITY, OKLAHOMA

### MODIFICATION NO. 2

### DATE: MARCH 24, 1972

Contract No. GOOC14201887, dated July 1, 1971, between the above parties is hereby mutually further modified as described below, as provided under Article IV of the contract.

Form 5-1251, Negotiated Contract

Change contract amount from \$1,900,000.00 to \$1,901,636.00.

REVISED OPERATIONAL BUDGET FOR 1971 - 72

Delete the two pages of Revised Operational Budget for 1971-72 (Modification No. 1) and substitute the attached revised pages, Revised Operational Budget for 1971-72.

This modification is not intended to change, alter, modify or abrogate the original contract in any manner other than as set out herein.

43<sup>- 37</sup> -

THE UNITED STATES OF AMERICA

CONTRACTOR

STATE OF OKLAHOMA DEPARTMENT OF EDUCATION

By Roscoe V. Winburn /s (Contracting Officer)

Area Property and Supply Officer

(Official Title)

Leslie Fisher/s

(Signature)

Bureau of Indian Affairs Muskogee Area Office Muskogee, Oklahoma 74401 (Name of Office)

State Superintendent (Title)

### OKLAHOMA STATE PLAN (for Administration of Johnson-O'Malley Funds) 1971-72

### Purpose

The purpose of this plan is to outline the procedure to be used in administration of Johnson-O'Malley funds received by the State of Oklahoma and to provide the guidelines within which the school and school districts may participate in the program.

### **Provisions**

- Johnson-O'Malley funds may be requested by the State for three major purposes as follows: <u>Special Service</u> (Kindergarten through twelth grade), <u>General Support</u>, and <u>Supervision</u>.
  - 2. Eligibility of school districts and schools for Johnson-O'Malley funds from the State, is dependent upon their meeting the following requirements:
    - a. Indian parents of the Indian students within the school district, that operate Johnson-O'Malley programs, will select a representative committee of at least five (5) people to help the school administrator develop programs that best meet the educational needs of the Indian student. A letter indicating Indian involvement, accompanied by a budget request, shall be submitted by the school administrator, and be on file in the Indian Education office.

- 38 -44

- b. Strongly encourage the schools to levy the State average millage to insure maximum local effort.
  - c. Justify the request for funds based on <u>the need</u> after all other sources of revenue are considered including funds from P.L. 874.
- d. Must be eligible for, and receive State Equalization Aid.
- 3. Eligible Indian pupils shall include only those who possess one-fourth or more degree of Indian blood; and attending a school in which 10% or more of their total enrollment is Indian. Schools with less than 10% Indian enrollment may qualify for Johnson-O' Malley funds by showing an exceptional need in a specific given area.

This applies to Special Services only.

- 4. <u>Special Services</u> may be requested to provide for a variety of needed services to Indian students. State and Bureau officials will jointly develop Special Service Programs under section d and e of this provision. Special Services may include, but are not limited, to the following:
  - a. Payment of five cents (5¢) per meal, reimbursement for lunches furnished by the schools in the school year, 1970-71, for eligible Indian pupils. Payment shall be made this year and will mark the end of reimbursement for lunches. If the claim is for fewer than five children, the school is ineligible.

. 39 45

Transportation of eligible Indian pupils who live 1~1/2 . b. or more miles from school unless otherwise provided except in schools qualifying for Public Law 874 payments. This does not apply to Indian Boarding School pupils attending Public Schools.

-

221

- Reimbursement for required instructional supplies to с. school districts enrolling children who stay in Bureau dormitories.
- Counseling services, by Indian Education Coordinators, d. in schools and communities with large numbers of Indian children attending school.
- Other enrichment and special need programs which are e. designed to meet the different needs of Indian students.
- 5. Distribution of General Support aid will be made on the basis of average daily attendance of eligible Indian children in schools which have limited and inadequate enrichment funds after all other sources of financing are considered (including Local, State, and Federal.)
  - Eligible Indian pupils shall include only those who a. possess one-fourth or more degree of Indian blood, and whose parents or guardians reside outside the corporate limits of towns having a population of 500 or more.
- 6. General Support funds may NOT be provided for schools receiving P.L. 874 payments.

Schools with less than 200 total ADA must have had at least five or more eligible Indian pupils in ADA or 5% of the total ADA, whichever is the greater, the previous school year. Schools with 200 or more total ADA must have had at least 10% or more Indian pupils in ADA the previous year. The amounts granted to these schools is based on a formula as - 40 follows:

- a. Schools with forty per cent (40%) or more Indian pupil average daily attendance:
  - (1) With less than one hundred (100) total ADA:
     (\$40.00 -\*PLI) x total ADA.
  - (2) With one hundred (100) or more total ADA:

(\$30.00 - PLI) x total ADA.

b. Schools with less than forty per cent (40%) Indian

pupil average daily attendance:

(\$40.00 - PLI) x Indian pupil ADA.

\*PLI is the Per Capita Local Initiative which is determined by the net income from a levy of 5 mills based on the net valuation of the district for the previous year.

- 7. Normally, administration costs should not exceed 5% of the total program. However, the allocation for administration should take into account the number of children served, special services provided, and other factors affecting administration provided.
- 8. Any unobligated funds received from the Bureau of Indian Affairs for any fiscal year shall be offset against the consolidated State budget for ensuing fiscal year. An amount of the State annual contract may be carried over at the end of the fiscal year for administrative and operational costs by the Division of Indian Education, Oklahoma State Department of Education.
- 9. Periodic and annual visitations to J.O.M. schools are to be made by State Johnson-O'Malley personnel. When it is the desire of Bureau Officials to visit J.O.M. schools for the purpose of observation or evaluation, under "Access to Facilities" clause of the State Contract, it shall be a

- 41 -47

joint venture with Johnson-O'Malley personnel. Visits to be made to the extent possible within budget and time limitations. The visits will be made to review schools (enrolling eligible Indian pupils) programs which are supported through Johnson-O'Malley funds. Johnson-O'Malley personnel may visit schools enrolling Indian pupils that are not supported by Johnson-O'Malley funds. It is very important that such programs recognize and provide for the special needs of Indian children. If there are program deficiencies that exist which cannot be fully funded locally or through other sources this should form the basis for future Johnson-O' Malley budgetary requests.

- 10. A budget request shall be submitted on or before March 15, each year, for the 2nd succeeding fiscal year. Justifications shall accompany the budget request.
- 11. On, or before August 15, an annual review of the Johnson-O'Malley program and budget request shall be made by State and Bureau officials. Based on this review and visitations to schools, a State Johnson-O'Malley contract is negotiated between the Bureau of Indian Affairs and the State Department of Public Instruction to provide needed financial support within funds available to the Bureau.
- 12. An Annual Report shall be submitted on or before October 15, each year and shall contain narrative and statistical information regarding the Johnson-O'Malley program in the previous school year. It is mutually agreed by the State Department of Education, Indian Education Division

and Bureau of Indian Affairs officials, that a consolidated Budget, by counties, be prepared in lieu of BIA Manual regulations on an individual school district basis as required by BIA Manual 62 IAM 3.2.11.C.

49

# Exhibit "A" (1)

•

F.

	Number	All Stu	dents	Indian S	tudents
County	Schools	Enrolled	A.D.A.	Enrolled	A.D.A.
Adair	12	4,331	3,806	1,435	1,336
Atoka	3	424	360	58	53
Blaine	4	2,304	2,080	337	294
Bryan	2	746	637	79	69
Caddo	- 9	5,907	5,013	1,372	1,224
Carter	3	6,579	5,539	301	2 66
Cherokee	<u> </u>	5,013	4,929	1,075	1,002
Choctaw	. 2	649	541	104	100
Cleveland	1	170	146	62	59
Coal	4	1,499	1,283	203	183
Comanche	6	2,048	1,757	370	329
Cotton	1	900	820	119	106
Craig	1	439	371	43	41
Custer	2	560	486	128	106
Delaware	7	3,915	3,272	, 1,106	978
Dewey	1	545	456	80	67
Hughes	5	2,580	2,284	411	371
Johnston	6	804	703	116	115
Кау	1	7,312	6,291	345	278
Kingfisher	1	1,248	1,081	88	75
Kiowa	1	1,223	1,055	75	65
LeFlore	1	695	545	156	146
Love	1	83	63	7	7
Marshall	1	57	45	16	14
Mayes	5	2,216	1,849	523	465
McCurtain	10	7,223	6,222	845	756
McIntosh	4	2,985	2,527	466	382
Noble	1	213	182	73	62
Okfuskee	5	1,376	1,142	354	331
Okmulgee	4	1,854	1,584	176	163
Osage	1	83	72	34	31
Pawnee	1	949	811	170	142
Payne	1	124	109	19	18
Pittsburg	1	1,129	954	169	214
Pontotoc	5	2,781	2,330	296	260
Pottawattomie	1	273	219	81	75
Pushmataha	2	1,875	1,547	142	131
Seminole	11	4,442	3,828	798	748

ENROLLMENT AND ATTENDANCE FOR 1971-72 TO COMPLY WITH STATE CONTRACT NO. GOOC14201887 FOR 1972-73

> - 44 -50

# Exhibit "A" (1) Continued

ENROLLMENT AND ATTENDANCE FOR 1971-72 TO COMPLY WITH STATE CONTRACT NO. GOOC14201887 FOR 1972-73

	Number	All Stu	dents	Indian S	tudents
County	of Schools	Enrolled	A.D.A.	Enrolled	A.D.A.
Sequoyah	5	3,861	3,279	442	401
Tulsa	1	434	392	47	45
Total	142	81,849	70,1 <b>10</b>	12,721	11,508

All schools are required to vote a 35 mill levy

There is a decrease in the number of schools filing Attendance Reports due to the 10 per cent Indian Enrollment qualifying clause. There are 26 schools having 40% or more Indian ADA, 13 of these schools are 50% or more.

NOTE: This Enrollment and Attendance Table is for the school year 1971-72, on which the payments for 1972-73 will be made

OKLAHOMA STATE DEPARTMENT OF EDUCATION INDIAN EDUCATION DIVISION

INDIAN ENROLLMENT (JOM PARTICIPANTS ONLY)

	~.
	6
	÷
1	2
Ì	197

GRADE         4         5         1 <th1< th="">         1         <th1< th=""> <th1< th=""></th1<></th1<></th1<>								AGE					-	ŀ	╞	$\left  \right $	ŀ			T			Ca C			
27         57         86         4         0	A D E	-7	- <u>-</u>	9	2	- 00	σ	-0	=	12	13	4	15	16	17	-8	- <u>19</u>	ndian Troll. Transf	ersComp	lEnroll.	◄					H
C         C		5	673		-	-	-	-	0	-0	0	-0	0	-	-	-	4					4			4	╡
0         0		1	; ;- ;		216	6					-0	0	0	0	0	-0	-0		- 1			4			4	
0         0         0         1         0         0         1         0         1         0         1         0         1         0         1         0         1         0         1         0         1         0         1         0         1         0         1         0         1         0         1         0         1         0         1         0         0         1         0         0         1         0         0         1         0         0         1         0         0         1         0         0         1         0         0         1         0         0         1         0	$\uparrow$		╎		202	2.0	2	<del>  </del>					6	-0	-0	-0	-0	1105	1			-			┫	-4
0         0	1	╎	╞		- C	- - - -			4		-	- c	- 6		- 0	-0	a	1108	- 1		4	-		-	đ	╉
0       0	$\uparrow$		╞╴╹	+	 7	1	, - <del>,</del>		5	+	+-			-				1076							-d	┫
0       0		╸	╞	╡	╡	<del>р</del> -,			1	5	╡᠇	-	+ -	-										-	- 1	
0       0       0       0       0       1       53       537       313       81       11       0       0       1       25       639       7       0       0       0       1       2       1       7       0       0       1       2       1       2       1       7       1       1       2       1       1       1       2       1 <td< td=""><td>+</td><td>0</td><td>╞┼╸</td><td>- -</td><td>╀</td><td>~ c</td><td></td><td></td><td></td><td></td><td>5</td><td>1 4</td><td>-</td><td></td><td></td><td></td><td></td><td></td><td></td><td></td><td></td><td>-0</td><td></td><td>- - -</td><td>-0</td><td>-4</td></td<>	+	0	╞┼╸	- -	╀	~ c					5	1 4	-									-0		- - -	-0	-4
0       0       0       0       0       0       0       0       1       2       1       2       1       2       1       2       1       2       1       2       1       2       1       0       0       0       0       0       0       1       0       0       1       0       0       1       0       0       1       0	$\uparrow$		<del>5 - c</del>		┉	-	+-					84	23	4			1 1					- 9	1		d	-
0       0       0       0       75       1       6       75       1       6       1       0       1       1       2         27       680<	+-			╞	+ -	- c		ŀc			1	13	8	Ξ	0	0	-0	1024	1			-		7	+	
27       680       982       1071       989       1112       952       419       105       16       0       0       0       0       1       4       5       1       2         0       0       0       0       0       0       0       44       437       755       73       24       8       870       5580       8       4       7       7       7       7       5075       10       16       5       7       7       7       7       5075       10       16       5       7       10       10       10       10	-	<b>^</b>			<mark>, 0</mark>	14	, o	=	6		1	4			9		d	75			-	-	1		11	
27       680       982       1051       1U/7       503       11.4       324       41.3       355       727       5607       8       4       2       3       1       3         0       0       0       0       0       0       0       0       0       1       56       513       255       73       74       6       813       35       727       5075       10       16       5       7       7       6       1       0       1       0       1       0       1       0       1       0       1       0       1       0       1       0       1       0       1       0       1       0       1       0       1       0       1       0       1       0       1       0       1       0						11			1				1							1						
0     0 <td></td> <td>2</td> <td>80</td> <td></td> <td>_</td> <td></td> <td></td> <td></td> <td>1</td> <td></td> <td></td> <td>  `</td> <td></td> <td></td> <td> ,</td> <td>  -</td> <td></td> <td></td> <td></td> <td></td> <td></td> <td>-4</td> <td></td> <td>1 5</td> <td></td> <td></td>		2	80		_				1			`			,	-						-4		1 5		
0     0 <td>+</td> <td>٦</td> <td>9</td> <td>٩</td> <td>┥</td> <td>þ</td> <td>╉</td> <td>╡</td> <td>╉</td> <td>+</td> <td></td> <td></td> <td></td> <td></td> <td>-</td> <td>-</td> <td>+-</td> <td></td> <td></td> <td></td> <td>I.</td> <td>-</td> <td></td> <td></td> <td></td> <td></td>	+	٦	9	٩	┥	þ	╉	╡	╉	+					-	-	+-				I.	-				
0     0 <td></td> <td>0</td> <td>0</td> <td>0</td> <td>-0</td> <td>0</td> <td>-</td> <td>-</td> <td>9</td> <td>4</td> <td>4</td> <td>. [</td> <td></td> <td>255</td> <td>23</td> <td>24</td> <td>æ</td> <td>839</td> <td>1</td> <td></td> <td></td> <td>╡</td> <td></td> <td></td> <td></td> <td>1</td>		0	0	0	-0	0	-	-	9	4	4	. [		255	23	24	æ	839	1			╡				1
0     0 <td></td> <td>C</td> <td>ð</td> <td>0</td> <td>0</td> <td>-0</td> <td>- 6</td> <td>-0</td> <td>-c</td> <td></td> <td></td> <td></td> <td>1</td> <td>- 1</td> <td>22</td> <td>21</td> <td>33</td> <td></td> <td></td> <td></td> <td></td> <td><u></u></td> <td>~</td> <td></td> <td>+-</td> <td></td>		C	ð	0	0	-0	- 6	-0	-c				1	- 1	22	21	33					<u></u>	~		+-	
0     1     1     3     10     1     3     10     1     3     10     1     3     10     1     3     10     1     3     10     1     3     10     1     3     10     1     3     10     1     3     10     1     3	-	t c	c	-	-8	0	- 0	8	0	0	-0	- 0	-0	- 1		471	2	909				7			đ	4-
0     10     11     3     10     1       23     680     982     1051     100     10     10     10     10     10     10     11     3     10     10     11			- c	-					c	- 0								-2				d				-d-
27 680 982 1051 1079 1027 1077 989 1113 1011 998 870 811 664 273 82 12734 488 11832 65914 72 37 19 10 11 3 DROPOUT CODE AVERAGE DAILY ATTENDANCE INDIANS ONLY GRADUATES Bith Grade 954	Sec.			0			-	0	0	┝╺┥						273	-22									
DROPOUT-CODE AVERAGE DAILY ATTENDANCE		⊼	89	982		1 1	1027	1221	1 1			1 1			1 1	273			88 1 183		i	37	1	1		
			ā	ROPOU	T-COD	Ĕ,					-	AVER.	AGE C		ATTEI 975	NDAN(	Ш	•		IONI	ANS (	ONLY trade	GRA	DUAT 954	ES	

- 46 -

52

72 A. Withdrawn By Parent
37 B. Marriage
19 C Employment
10 D Detailed By Law Agencys
11 E Illness
3 F Death
10 G Expelled
16 H Other

8,755 2,961

544

12th Grade

Elementary High School

### Tribal Table

# INDIAN PUPIL ENROLLMENT AND AVERAGE DAILY ATTENDANCE BY AREAS AND TRIBES FOR 1971-72

### MUSKOGEE AREA

Tribes	No. of Schools	Enrollment	<u>A. D. A.</u>
Cherokee	38	4,581	4,182
Creek	19	1,454	1,292
Choctaw	25	1,756	1,652
Seminole	11	798	748
Chickasaw	16	736	662
Other Tribes	_2	77	72
Total	111	9,402	8,608

### ANADARKO AREA

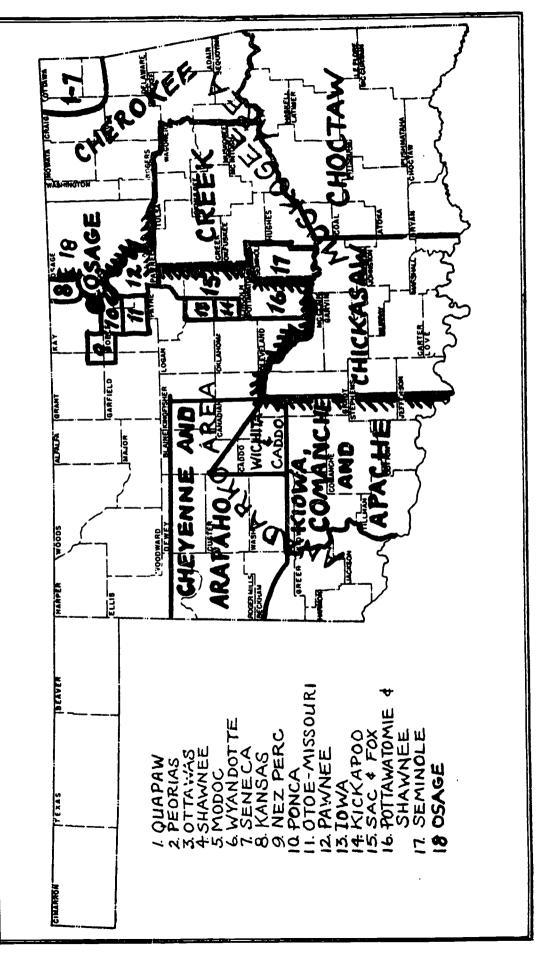
Kiowa, Comanche, Apache	8	564	500
Wichita, Caddo	9	1,372	1,224
Cheyenne, Arapaho	8	633	542
Pottawatomie, Shawnee	2	143	134
Other Tribes	4	607	500
Total	31	3,319	2,900
STATE TOTAL	<u>142</u>	<u>12,721</u>	11,508

For the location of the various Indian Tribes in Oklahoma as to the Indian Bureau Administrative Areas, Anadarko on the West, and Muskogee on the East, see MAP, following Tribal Table.

47 -53



# IN OKLAHOMA TRIBES INDIAN



Form IE-35

## STATE DEPARTMENT OF PUBLIC INSTRUCTION LESLIE R. FISHER, SUPERINTENDENT Division of Indian Education Overton James, Administrator Oklahoma City, Oklahoma

# HIGH SCHOOL INDIAN SENIOR QUESTIONNAIRE

INSTRUCTIONS: Please complete this questionnaire for each Indian high school Senior in your school and return two (2) copies of each to us not later than November 15.

Senior's name			_ Address	
Age	Sex Church	Preference	·	
Rank in graduating (Check one)	class based on grades:			
Vocational Interest				
How much financial	help can family furnish?			
Personal characteri Good study habits _ bility	stics: (Check items that ; Good common sense_	apply) Has Initi ; Conforms to	ative; Hard Wo rules; Works	rker; Has perseverance well with others; Adapta-
Test results: a. AC	TTEST: (Date Tested		)	
COMPOSIT	Stondard Score; E		rcentiles;	College Bound Percentiles
b. GA	TB TEST: 'Date Tested	I	)	
V (Ve	orning ability) erbal) imerical) atial)		T (Clerical) K (Motor Coordina F (Finger) M (Manual)	Aptitude score:  tion)
Intelligence test:	Mentol Age		I. Q	<u> </u>
Other Tests:	Name o			Percentile Rank
Special aptitudes, a	e.g. othletics, music, art	, dramatics, spe		· · · · · · · · · · · · · · · · · · ·
Tribe		Degree Ind	an Blood	
School		Dist. No.	County	
Dote	19	9 Signed	Principal or Supe	rintendent
	ľ	55		